# 2022 ESG Report

# teradata.



# Table of Contents

### **03** Leadership letters

### **06** About this report

• 2022 ESG awards and recognitions

### **ESG Strategic Pillars**

### 21 Data

- Product sustainability
- Data privacy
- Data security
- The power of data in the ESG landscape
- ESG customer impact stories

### 30 People

- Culture
- Diversity, equity, and inclusion
- Supporting our people
- Community outreach

### 76 Moving forward

### **79** Appendices

- ESG performance
- GRI index
- SASB index
- TCFD index
- UN Global Compact index
- Scope 3 variances

### teradata.

### **09 About Teradata**

### • Teradata at a glance

- Product portfolio
- Product recognition
- Teradata Core Principles

• Carbon footprint

### 53 Stewardship

Energy

• Water

• Waste

65 Integrity

15 ESG at Teradata

• Overview

• Strategic pillars

• Strategy and

• Governance

commitments

- Corporate governance
- Ethics and compliance
- Transparency
- Risk management
- Responsible supply chain

### **119 Forward-looking statements**



About this report

About Teradata

ESG at Teradata

Data

People

Stewardship

Integrity

Moving forward

Appendices

teradata.

# Leadership letters





About this report

About Teradata

ESG at Teradata

Data

People

Stewardship

Integrity

Moving forward

Appendices

# A message from our CEO

It fills me with immense pride to witness our team's dedication to helping people thrive when empowered with better information.

Our unwavering focus has allowed us to consistently meet or exceed financial expectations, strengthen our position as a cloud market leader, and deepen our commitment to our ESG program.

**Dedicated to sustainable change** Rooted in our Core Principle of "accountability to each other," we are dedicated to a sustainable future, fostering an inclusive culture, empowering every individual to uphold high ethical standards in our business dealings. With privileges come responsibilities, and we continue to balance our economic success and environmental accountability as we advance on our ESG journey.

### **Empowering customers with data**

Our customers face mounting data demands, including those that come with the rapidly evolving ESG landscape—whether it's adapting to disclosure regulations, monitoring Net Zero goals, or accelerating improvements throughout the value chain. Teradata's Core Principle of being "customer and market driven" reflects our technology vision and ongoing innovation. This includes propelling our customers' ESG goals using the power of harmonized data, flexible scalability, cuttingedge analytics, and trusted artificial intelligence/machine learning (AI/ML) capabilities.

### teradata.

### **Steve McMillan** President and CEO Teradata



### Our people

At the core of Teradata's success are exceptional employees who embody our culture and are guided by our Core Principles. Based on our commitment to diversity, equity, and inclusion (DEI), we set diversity representation goals for our people managers in 2022 and continued other activities in support of an authentic DEI program from allyship and employee-led Inclusion Communities, to employee development and well-being.

### **Our environmental stewardship**

While we've consistently focused on improving our carbon footprint and protecting the Earth's precious resources, in early 2023, we committed to achieving carbon neutrality by the end of 2024 and Net Zero emissions by 2050, using our short- and mid-term goals as our guideposts.

### The enduring significance of ESG

I am proud of the strides we have made and I am equally excited for what lies ahead. With gratitude, we invite everyone to join us on this march towards a more sustainable future. Together, we'll build a better tomorrow.



About	this	report
-------	------	--------

About Teradata

ESG at Teradata

Data

People

Stewardship

Integrity

Moving forward

Appendices

# A message from our ESG sponsors

We look forward to this moment every year when we report our ESG accomplishments and share our plans to expand our efforts in this important area.

### **Holistic ESG approach**

We take a holistic approach to ESG, aiming to positively impact our world. Across the entire company, we hold ourselves to a standard that reflects accountability to our many stakeholders, including our employees, customers, investors, suppliers, partners, and communities.

Advancing our ESG journey through **ESG strategic pillars** Throughout 2022 we concentrated on our ESG strategy as we performed a third-party materiality assessment to identify where our enhanced focus would be the most

relevant and impactful. In addition, we expanded and formalized our ESG governance structure and developed specific ESG goals. As a result, we aligned our ESG program in four strategic pillars: Data, People, Stewardship, and Integrity.

We're proud that we continue to build on our solid ESG foundation and make significant advancements on our ESG journey, including the accomplishments and awards we received in 2022 demonstrating continuous improvement:

### teradata.

### **Molly Treese**

Chief Legal Officer, Secretary, and Co-Executive Sponsor of Teradata's ESG Program

- **Note:** Data Developed analytical tools for our customers to advance their own ESG ambitions on an energy-efficient platform.
- **People** Developed diversity representation goals for people manager roles.
- **Stewardship** Developed new greenhouse gas (GHG) emissions reduction goals and completed our first Scope 3 carbon inventory assessment.
- lntegrity Achieved numerous awards and recognitions for our ESG disclosure and efforts, including:

- Top 100 Most Sustainable Public
- Companies (Barron's)
- America's Most Responsible Companies (Newsweek)
- World's Most Ethical Companies for 13 years in a row (Ethisphere)
- Best Places to Work for LGBTQ+ Equality (Human Rights Campaign)
- Bronze medal from EcoVadis<sup>®</sup>

### **Carbon neutrality and Net Zero**

The advancement of our ESG program in 2022 enabled us to do great things. In particular, we were thrilled to announce in early 2023 that our stewardship actions will prioritize GHG emissions reductions in support of a goal for carbon neutrality by the end of 2024 and

**Claire Bramley** Chief Financial Officer and Co-Executive Sponsor of Teradata's ESG Program



an overall Net Zero 2050 goal. We're creating a multi-year GHG emissions reduction roadmap to drive our efforts, which includes expanding our renewable energy strategy and engaging with our supply chain.

Our team's collective innovation and passion, combined with our expertise and ongoing collaboration with customers, partners, and industry colleagues, will enable us to create the future we all envision.

### About this report

About Teradata

### ESG at Teradata

Data

People

### Stewardship

### Integrity

### Moving forward

### Appendices

### teradata.

# About this report













About this report

# **About Teradata** ESG at Teradata Data People Stewardship Integrity Moving forward

Appendices

# Report overview

Teradata's Environmental, Social, and Governance (ESG) Report shares our approach to ESG management, initiatives, and progress for the 2022 fiscal year of January 1, 2022, through December 31, 2022, and highlights our future ESG direction.

We prepared this report in reference to the Global Reporting Initiative (GRI), the Sustainability Accounting Standards Board (SASB) Software & IT Services Framework, the Task Force on Climate-related

Financial Disclosures (TCFD), and the United Nations Global Compact (UNGC). To ensure the accuracy and transparency of our communications, our report undergoes an internal review performed by subject matter experts and executive management prior to publication.

We value your input and invite you to follow our ESG journey by visiting our website, or by contacting our team directly at teradata.ESG@teradata.com.

### teradata.







# 2022 ESG awards and recognitions

About this report

### Awards

### **About Teradata**

ESG at Teradata

Data

People

Stewardship

Integrity

Moving forward

Appendices



BARRONS Most Sustainable Companies 2022 Top 100 Sustainable

Companies



Bronze Medal



One of the World's Most Ethical Companies

(13<sup>th</sup> year)

\* FAIRYGODBOSS BEST COMPANY TECHNOLOGY 2022

BRONZE

Sustainabilit

2022

Best Company for Women/Best Technology Company (3<sup>rd</sup> year)



Corporate Equality Index Score of 100 and one of the Best Places to Work for LGBTQ+ Equality



America's Most Responsible Companies



Inclusion in Gender

# teradata.

### Recognitions



C (up from D in 2021)



ESG QualityScore of 2 in all categories



ESG Rating of AA

MEMBER OF Dow Jones Sustainability Indices (SAM In collaboration with .....

Dow Jones Sustainability North America Index (13<sup>th</sup> year) and World Index (8<sup>th</sup> year)



"Low" ESG Risk Rating



United Nations Global Compact Advanced Level (12<sup>th</sup> year)





About this report

**About Teradata** 

ESG at Teradata

Data

People

Stewardship

Integrity

Moving forward

Appendices

# About s and a second s

At Teradata, we believe that people thrive when empowered with better information.

Our best-in-class cloud analytics and data platform delivers harmonized data and advanced AI/ML capabilities, enabling faster innovation and better decision-making.

### In this section:

Teradata at a glance Product portfolio Product recognition Teradata Core Principles

### teradata.





About this report

**About Teradata** 

ESG at Teradata

Data

People

Stewardship

Integrity

Moving forward

Appendices

# Teradata at a glance

1979

company founded

# \$1.795B

total revenue year-end 2022

Industries



Automotive



Manufacturing



Consumer Packaged Goods



Media and Entertainment



Energy and Natural Resources



Retail

# teradata.



**Financial Services** 

Telecommunications Government

Travel and Transportation Ψŗ

Healthcare

Utilities



Life Sciences





About this report

About Teradata

ESG at Teradata

Data

People

Stewardship

Integrity

Moving forward

Appendices

# Global footprint

Across all major markets in North America, CLA, EMEA, and APJ

**Global headquarters:** San Diego, California, USA

7,000 global employees

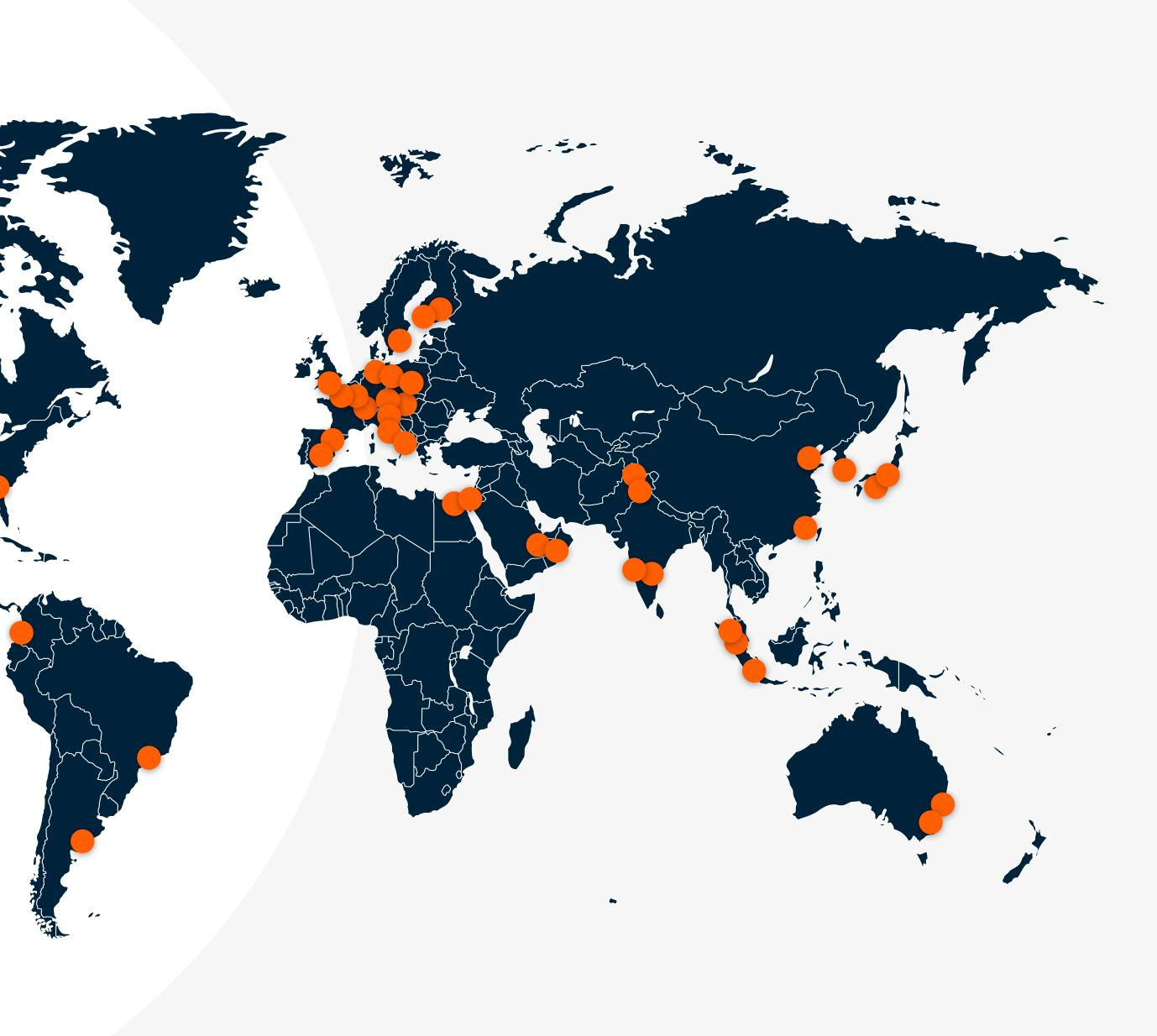
40+ countries with flexible

workplace models

90%

of our employees embrace remote work





### About this report

**About Teradata** 

ESG at Teradata

Data

People

Stewardship

Integrity

Moving forward

Appendices

### **Product portfolio**

We believe data and analytics serve as catalysts to improve our world—because people thrive when empowered with better information.

As data volumes grow exponentially along with data sources, more and more enterprises are moving to cloud-based analytics and data technologies. We help our customers use analytics to derive business value from diverse data types, integrate and simplify their data analytics ecosystems, and streamline data access and management.

teradata.

We provide a complete cloud analytics and data platform with next-generation, cloud-native deployment and expansive analytics capabilities. Our solutions include:

### **Teradata** VantageCloud

### Teradata VantageCloud Lake

data across the enterprise, whether in public or private clouds, in multi-cloud environments, or on premises. Our technology connects multiple sources of data to drive ecosystem simplification, deliver multi-dimensional scale and integration, and support customers in deriving insights from their analytics and data. We offer full integration of datasets, tools, analytical languages, and functions, including leading commercial and open-source technologies, so that customers can use their tools of choice.

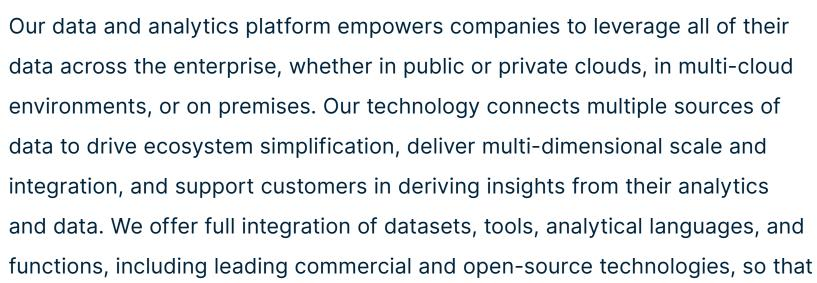
Our cloud-native deployment option, delivered as a service, enables companies to rapidly accelerate business outcomes for virtually any use case, including ad hoc, exploratory, and departmental workloads.

### **ClearScape Analytics**<sup>™</sup>

Teradata VantageCore

Our powerful engine for Al innovation unveils the fullest view of data and clearest path to future value. With the precision, speed, and performance of industry-leading advanced analytics, organizations can reveal the sharpest details and most comprehensive picture of their business landscape—from start to scale.

Our on-premises deployment offerings, VantageCore VMware and VantageCore IntelliFlex<sup>®</sup>, deliver high-performance processing for significant workloads while providing maximum control over data for businesses with strict data security and privacy requirements.













### About this report

**About Teradata** 

ESG at Teradata

Data

People

Stewardship

Integrity

Moving forward

Appendices

Teradata is accelerating innovation, trusted by millions, and leading the industry.

**Product recognition** 

Through our powerful cloud-based data platform and open partnership approach, we provide best-inclass solutions to drive business outcomes for our operations and those of our customers.

As more of our customers shift to cloud-based analytics and data technologies, we continue to invest in the cloud, solution accelerators, and our data and analytics platform. Awards

# Gartner

FORRESTER<sup>®</sup>

**≣IDC** 



### teradata.

Gartner names us a Cloud DBMS Leader and ranks us #1 in all Analytical Use Cases in the Critical Capabilities for Cloud DBMS—again!

Teradata Earns Top Ranking in "Current Offering" Category and Named a Leader in Data Management for Analytics Evaluation by Forrester.

Teradata named a Customer Data Platform Leader.

Teradata again ranks a Top 100 Global Provider of Financial Technology at No. 30.

# Top 5 innovations of 2022


VantageCloud Lake

ClearScape Analytics<sup>™</sup>

Vantage Console

ModelOps

In-database time series function for machine learning



### About this report

### **About Teradata**

ESG at Teradata

### Data

People

### Stewardship

Integrity

Moving forward

Appendices

### **Teradata Core Principles**

### Our employees commit to our purpose and Core Principles as the foundation of our strategic direction.

As a company, we rally behind our Core Principles, as they serve as the common thread that unites us and guides our everyday actions to execute our strategy and deliver on our purpose.

Our business succeeds because we prioritize doing what's right for our customers. Each day, we work to improve the performance, efficiency, and strength of our data platform for our customers, empowering them to make breakthrough decisions with better information.

### teradata.




### Customer and market driven


- + We set high ambitions as a profitable growth, cloud-first, platform company.
- + We're market driven, acting based on insights into our customers, technology ecosystem, and competitors.
- + We innovate for where customers are going while building on where they are today.


Agility in ິໂ execution

- + We act with a sense of urgency.
- + We're entrepreneurial without compromising quality, taking bold and thoughtful risks to advance our innovative vision.
- + We're realistic stewards of our resources.





- + We trust and collaborate with each other, inviting transparency and challenge.
- + We debate, decide, commit, and follow through with velocity.
- + We're inclusive and generous in helping each other.
























About this report

About Teradata

### **ESG at Teradata**

Data

People

Stewardship

Integrity

Moving forward

Appendices

# ESG at s and a constant of the second second

We connect our ESG efforts to our purpose and strategic direction, paving the way for transformation, responsibility, and sustainability in an ever-changing global landscape.

### In this section:

Overview Strategic pillars Focus areas Strategy and commitments Governance

### teradata.





About this report

About Teradata

### **ESG at Teradata**

Data

People

### Stewardship

Integrity

### Moving forward

Appendices

### In 2022, we focused on evaluating our opportunities and aligning on a positive direction.

**C Evaluation** 

**ESG overview** 

We engaged a third party to evaluate our current program and future opportunities. This analysis acknowledged our program's strong governance structure, engagement initiatives, and alignment with ESG frameworks, standards, and guidelines. It also identified opportunities for Teradata to develop deeper, cross-functional ownership, set short- and long-term goals, and increase transparency with third-party assurance.

We partnered with a third-party consultant to conduct a thorough ESG materiality assessment for stakeholder and industry insights. This assessment included workshops, surveys, and interviews with customers, investors, suppliers, and over 3,500 of our employees.

Clarity

### teradata.

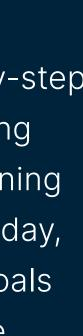
### **Q** Focus

Teradata organized an ESG Strategy Team, consisting of senior-level leaders from various business units, to review the ESG materiality assessment results and guide our ESG strategy by assigning appropriate focus to each topic and prioritizing our integration efforts. The team identified and prioritized material topics based on stakeholder input and devised a plan to assign focus to each topic.

### Direction

To organize our efforts, we've aligned our ESG program around four strategic pillars: Data, People, Stewardship, and Integrity. These pillars support aspects of our corporate strategy and are governed by cross-functional leadership.

Our ESG strategy is the product of an intentional, step-by-step process of reflecting on the past, examining where we stand today, and aligning our goals around a collective understanding of where we need to be tomorrow.





About this report

About Teradata

### ESG at Teradata

Data

People

Stewardship

Integrity

Moving forward

Appendices

### **ESG strategic pillars**

Our four ESG strategic pillars facilitate our focus on various areas that we consider important and reflect the outcome of the materiality assessment.

Data

Continue to leverage Teradata's energy-efficient data and analytics platform to help our customers achieve their ESG ambitions—all in a secure environment

People


Invest in our global and increasingly diverse team to actively drive an equitable and inclusive culture while also fostering talent development, career progression, and community outreach

### teradata.

# Stewardship

Reduce our environmental footprint through efficient use of natural resources, good stewardship, and proactive efforts across our supply chain Integrity

Ensure accountability and build trust through transparent, ethical business practices and operations





Leadership letters	ESG focus areas	
About this report	We're maintaining a steady focus on	-
About Teradata	ESG, while other areas of additional identified from our 2022 materiality	
ESG at Teradata		
Data		
People	Na	
Stewardship	Data	People
Integrity	<ul> <li>Data privacy and security</li> <li>Product sustainability</li> </ul>	<ul> <li>Diversity, equity, and inclu</li> <li>Employee training and deviation</li> </ul>
Moving forward		<ul> <li>Community support</li> </ul>
Appendices		<ul> <li>Corporate culture</li> <li>Employee health, safety, a</li> </ul>
		<ul> <li>Fair compensation and lat</li> <li>Human rights</li> </ul>
	<b>Approach key:</b> • Additional focus • Maintain focus	

# teradata.

# G Stewardship

lusion (DEI)

evelopment


and wellness

abor practices

- Climate change
- Responsible supply chain

# $\overline{\langle}$ Integrity

- Ethical business conduct
- Corporate governance
- Regulatory compliance
- Tax
- Intellectual property protection





Leadership latters ESG strategy and commitments   About this report We are steadfast in our strategy and commitments.   About Teradata Throughout 2022, our pillar leaders and subject matter experts focused on establishing our strategy and accountability. As a result, we are proud to announce both short- and long-ter strategy and accountability are reported to announce both short- and long-ter strategy.   Data Outform to help our customers achieve their ESG ambitions—all in a secure environment   Seewardship People   Moving forward Imagrity   Appendices Stewardship   Moving forward Imagrity   Appendices Stewardship   Imagrity Stewardship   Moving forward Imagrity   Appendices Imagrity   Imagrity Imagrity			
About this report   About Teradata Throughout 2022, our pillar leaders and subject matter experts focused on establishing our strategy and accountability. As a result, we are proud to announce both short- and long-ter ESC at Teradata Data <pdata< p=""> <pdata< p=""></pdata<></pdata<>	Leadership letters	ESG strategy and comm	nitments
About Teradata strategy and accountability. As a result, we are proud to announce both short- and long-ter   ESC at Teradata Strategy   Data Image: Continue to leverage Teradata's energy-efficient data and analytics platform to help our customers achieve their ESG ambitions—all in a secure environment   People Invest in our global and increasingly diverse team to actively drive an equitable and inclusive culture while also fostering talent development, career progression, and community outreach   Moving forward Image: Stewardship   Appendices Stewardship   Integrity Reduce our environmental footprint through efficient use of natural resources, good stewardship, and proactive efforts across our supply chain	About this report	We are steadfast in	our strategy and commitments.
Data Continue to leverage Teradata's energy-efficient data and analytics platform to help our customers achieve their ESG ambitions—all in a secure environment   People   Stewardship   Integrity   Moving forward   Appendices   Ø   Stewardship   Integrity   Reduce our environmental footprint through efficient use of natural resources, good stewardship, and proactive efforts across our supply chain	About Teradata		
People     Stewardship   Integrity     Moving forward   Appendices     Stewardship     Integrity     Reduce our environmental footprint through efficient use of natural resources, good stewardship, and proactive efforts across our supply chain     People     Integrity     Moving forward     Appendices     Stewardship     Integrity     Reduce our environmental footprint through efficient use of natural resources, good stewardship, and proactive efforts across our supply chain	ESG at Teradata		Strategy
Integrity Moving forward Appendices  Stewardship Lintegrity  Integrity  Moving forward  Appendices  Integrity  Lintegrity  Lin		K Data	analytics platform to help our customers achieve their ESG
Appendices       Stewardship       Reduce our environmental footprint through efficient use of natural resources, good stewardship, and proactive efforts across our supply chain         Integrity       Ensure accountability and build trust through transparent, ethical		People	drive an equitable and inclusive culture while also fostering talent
		Stewardship	natural resources, good stewardship, and proactive efforts across
		Integrity	

- <sup>1</sup> Our current ESG goals and commitments were under review throughout 2022 with the intent to announce them in our 2022 ESG Report published in 2023.
- <sup>2</sup> Teradata follows the United Nation's definition of Net Zero: "Cutting greenhouse gas emissions as close to zero as possible, with any remaining emissions re-absorbed from the atmosphere."
- <sup>3</sup> Teradata follows the United Nation's definition of carbon neutral: "Achieving Net Zero carbon emissions by balancing a measured amount of carbon released with an equivalent amount sequestered or offset."

# teradata.


hing our ESG goals and commitments in support of our long-term ESG goals and commitments in 2023.<sup>1</sup>

### Commitment

- Continue to innovate industry-leading data and analytics solutions that enable customers to better leverage their data to address their own ESG challenges
- Advance our ESG Carbon Footprint Analytics Accelerator to enable Teradata and our customers to achieve their carbon reduction ambitions
- Build more diversity in people manager roles through more equitable and inclusive processes ly • Support employee career growth through learning and development opportunities g talent • Increase employee participation in community outreach, volunteerism, and charitable giving
  - Net Zero<sup>2</sup> emissions across all scopes by 2050
  - Carbon neutral<sup>3</sup> Scopes 1 and 2 by year-end 2024
  - Reach a **30%** reduction in energy consumption by year-end 2025 from a 2021 baseline
  - Reduce Scopes 1 and 2 emissions by **34%** by year-end 2025 from a 2021 baseline
  - Reach **50%** of third-party spending with suppliers, taking targeted action to reduce their emissions by year-end 2025

### • Increase transparency and accountability with third-party assurance

- Increase the depth and rigor of our ESG risk analysis
- Implement internal audit systems to further develop our ESG program



**ESG** governance Leadership letters About this report We've built a cross-functional governance structure that enables us to leverage different perspectives to drive better decision-making. About Teradata Our board oversees our ESG strategies and initiatives with support from our board-level **Board of Directors ESG** at Teradata committees, our Executive Leadership Team (ELT), and our Corporate Citizenship Council (CCC). The board delegates program oversight to the Nominating and Governance Committee, which oversees the integration of ESG considerations into business functions and receives quarterly Data updates on activities and progress. In addition, the Compensation and People Committee and Audit Committee each oversee areas of ESG within their respective scopes of expertise. People Stewardship Our Chief Legal Officer and Chief Financial Officer, as the ESG executive co-sponsors, have **Executive Leadership Team** ultimate management oversight of our program. Our Chief People Officer is responsible for our people strategies and programs, and our Chief Marketing Officer is responsible for our Integrity community outreach activities and customer-facing ESG-related activities and support. Moving forward Our Corporate Citizenship Council is an advisory group composed of senior leaders and subject **Corporate Citizenship Council** matter experts from various functions and business operations who share ESG perspectives Appendices and recommendations on the goals, priorities, and progress for each strategic pillar. In 2022, we hired an ESG and Sustainability Director to provide structural governance and programmatic intention and to lead the development and execution of our ESG-related commitments and goals, with a focus on ESG integration with Teradata's business goals, strategy, and obligations.

ESG Strategic Pillars

People

Data

Stewardship

Integrity

Each pillar is led by a senior leader and comprises subject matter experts with cross-functional expertise. Each pillar focuses on specific goals, identifies work streams for improvement opportunities, and applies an ESG lens to existing and future processes and applications.

teradata.

 $\bigcirc$ 

"None of what we do or what needs to be done can be accomplished alone. A central part of our ESG program is our ability to evolve and bring together employees, expertise, and technology to elevate sustainability and inclusivity. I am energized on the foundation we collectively built and the progress we've made."

Amanda Warschak ESG and Sustainability Director and Corporate Citizenship Council Chair







About this report

About Teradata

ESG at Teradata

# Data People Stewardship Integrity Moving forward Appendices

### In this pillar:

Product sustainability Data privacy Data security The power of data in the ESG landscape ESG customer impact stories

# teradata.

# BJBC

### Leveraging the power of data

At Teradata, we believe that people thrive when empowered with better information. As a data-driven company, Teradata is ideally positioned to help our customers achieve their sustainability and ESG ambitions in an energy-efficient and secure environment.

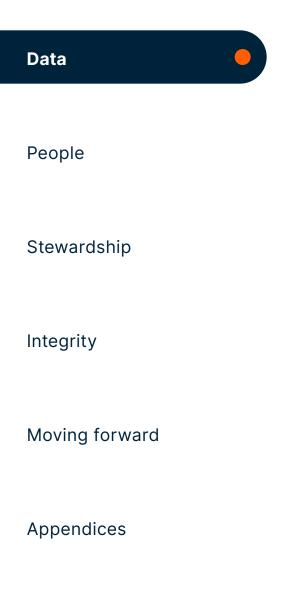




About this report

About Teradata

ESG at Teradata



### **Product sustainability**

Teradata solutions allow customers to leverage real-time insights and optimize resources while managing multi-vendor data ecosystems.

Data infrastructure development and use require energy, water, and space to function properly. We use predictive workload configuration to optimize power consumption and reduce resources when the workloads are underutilized or unused. Teradata's architecture and predictable workload management scales for the minimum configuration required to meet each workload, reducing the resource consumption needed to satisfy performance requirements. As a result, our customers can use our products to promote efficiency in their business operations.

Product sustainability focuses not only on performance but also on minimizing the environmental and social impact of the products we offer. As an innovative and responsible company, Teradata aims to prevent the sourcing of products that use hazardous substances or connect to human rights abuses. We rely on our suppliers and their subcontractors to verify and meet regulatory compliance and use recognized due diligence methods.

### teradata.

### VantageCloud

efficiently performs with limited resources, optimizing nearly 95% utilization when in operation.

95%

Utilization

# Sustainable product resources

**Teradata is not a manufacturer,** rather we purchase products that are compliant, meet requirements, and/or labeled in accordance with the following directives and regulations:

EU RoHSEU ELVEU REACHEU WEEE

**Responsible Mineral Sourcing** 



### Impact story

Leadership letters

About this report

About Teradata

ESG at Teradata

Data	
People	
Stewardship	
Integrity	
Moving forward	
Appendices	

# Harnessing data to reduce emissions

Teradata's Carbon Footprint Analytics Solution Accelerator can unlock data insights we and our customers need to become better stewards of the environment.

Because Teradata operates in many countries, many of our employees travel for business. However, travel is widely known to be one the greatest contributors to carbon emissions globally.

With that in mind, our data engineers set out to leverage Teradata technology to measure the carbon footprint of business travel across the entire enterprise. Integrating relevant data sources, variables, and calculations, the team developed a tool that utilizes ClearScape Analytics<sup>™</sup>, Teradata's advanced analytic capabilities, to derive detailed insights on travel-related emissions.

Based on this initial success, the tool was further developed and named the Carbon Footprint Analytics Solution Accelerator, one of several solution accelerators offered to customers. The accelerator is ready to unlock powerful insights on Scope 1, 2, and 3 emissions based on emissions factors, geospatial reference data, greenhouse gas potential, and company activities. Its design provides a central point of access for all users within an organization, enabling multiple uses, including reporting, simulations, data sharing, and advanced analytics.

### teradata.



# 

"For me, the 'wow' effect came from the attendees' reactions when they saw how great an impact we can have, not only for Teradata but for our customers and our world."

**Grégory Leduc** Solution Architect





About this report

About Teradata

ESG at Teradata

Data People Stewardship Integrity Moving forward Appendices

### We're committed to protecting the personal data of our customers, partners, and employees.

Data privacy is a core component of our commitment to responsible corporate citizenship, and we're dedicated to managing and securing operational, customer, and product data to ensure the protection of our assets and customer privacy.

**Data privacy** 

Our global <u>Privacy Policy</u> guides our actions to fully protect our stakeholders and customers. This policy outlines standards that meet and often exceed data protection law requirements across the globe. We comply with laws, rights, and best practices that pertain to privacy and data protection, including the EU's General Data Protection Regulation (GDPR) and the California Consumer Privacy Act, and only use data for legitimate business purposes. Our Chief Ethics, Compliance, and Privacy

Officer, Chief Information Security Officer, and Senior Privacy and Compliance Attorney, hired in 2022, regularly review our policy for compliance with laws, regulations, and processing activities. Our Audit Committee of the Board oversees reporting for data privacy and security disclosures.

We continually assess and update our processes to ensure best-inclass practices for the collection, processing, storage, transfer, and use of data. Additionally, we began a comprehensive program assessment using our Enterprise Risk and Assurance Services (ERAS) organization to advance our privacy program. This assessment informs our ERAS audit plan, and, to advance this plan in 2023, we'll include an audit of privacy governance and operations.

### teradata.


We also audit our program regularly in accordance with legal requirements and conduct holistic privacy risk assessments.

We inform Teradata stakeholders of our data protection expectations through our Global Privacy Policy, Code of Conduct, Supplier Code of Conduct, Transfer Impact Guidance, and Code of Conduct for Business Partners, and require all personnel to complete new-hire and annual training on information privacy and data protection compliance.

# 2022 highlights

- + Revamped our data privacy safeguards to bolster and increase the rigor of our mechanisms that protect our employees, third parties, and customers
- + Refreshed our supplier and customer agreements to reflect changes in global privacy laws
- + Instituted an internal privacy hotline to centralize privacy discussions and recommendations

1. 1. 1.



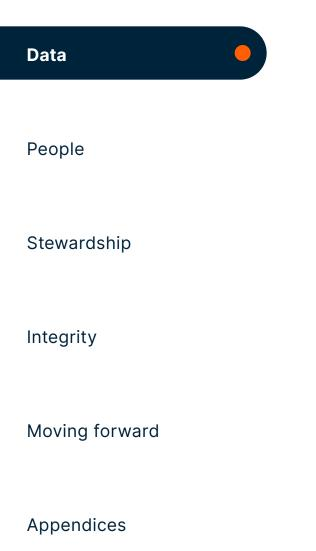




About this report

About Teradata

ESG at Teradata



### **Data security**

To protect our customers from cyber-related threats, we implement multiple safeguards to ensure our systems and employees are prepared to withstand potential data security risks.

Reliance on IT systems and cloudbased platforms carries inherent risks to information security, such as unauthorized access attempts, ransomware, hacking, phishing attempts, and other cyberattacks. To mitigate these risks, we implement cybersecurity and data security controls including business continuity plans, threat monitoring systems, and training. Teradata invests in third-party audits to demonstrate regulatory compliance with rigorous standards such as PCI, HIPAA, ISO 27001, and ISO 9001.

To protect our systems, we regularly identify and test critical business processes to ensure business continuity. These assessments inform plans to maintain and refine our high standard of business performance in response to both enterprise-level and localized events.

### We deploy security mechanisms, including:

- + Strict access controls
- + Data encryption
- + Network security with firewalls and intrusion detection systems
- + Security software development
- + Incident response plans

### teradata.

Cybersecurity awareness is also a priority. To ensure our employees understand how to identify and manage threats, we provide a comprehensive training program that includes phishing simulations, ongoing micro-learning modules covering specific risks, and annual e-learning sessions through Teradata University.

- + Vendor risk management
- + Continuous monitoring
- + Privacy protection
- + Regular audits to validate the actions

Our Audit Committee of the Board of Directors, with support from our Chief Information Security Officer, oversees information-related risks as part of Teradata's larger enterprise risk oversight. For more information about our risk management processes, please see the ESG Risk Management section of this report.



# $\odot$

"Security is not a one size fits all, but rather a multilayer defense mechanism that creates a resilient environment that fosters growth, innovation, and long-term success."

### **Billy Spears**

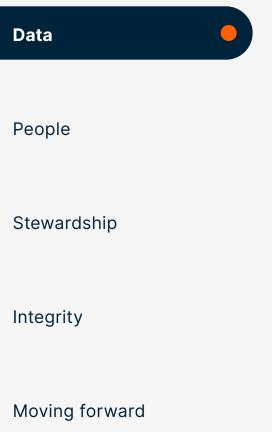
Chief Information Security Officer







Leadership letters
About this report
About Teradata
ESG at Teradata
Data



Appendices

### The power of data in the ESG landscape

Teradata is uniquely positioned to enable customers to leverage data and analytics to advance their ESG ambitions.

Businesses today face ongoing pressure to continually adapt their ESG strategies to changing needs. To meet increasing disclosure regulations, Net Zero goals, and tracking requirements, companies need robust data insights that can turn their ambitions into actions.

With our flexible, scalable data platform and advanced analytic capabilities, our customers are making positive impacts in all areas of ESG while maximizing business growth. To ensure we continue to innovate solutions for every business need, we also partner with leading tech companies who share a common ambition to better the world through the power of data.

### teradata.

# Our industry partners include:

Accenture	Google Cloud
Amazon Web	Informatica
Services (AWS)	<b>IBM Services</b>
Capgemini	Looker
Celebrus	Microsoft
Cognizant	Azure
Dell	SAS
Ernst & Young	Tableau
<b>GE</b> Aviation	VMware

# ٢

"Empowering builders is the primary driver of Teradata's product vision. The key to sustained and impactful digital transformation is about innovating with data and analytics to drive better business outcomes."

Hillary Ashton Chief Product Officer











Leadership	letters
------------	---------

About this report

About Teradata

ESG at Teradata

Data	
People	
Stewardship	
Integrity	
Moving forward	
Appendices	

teradata.

### **ESG customer impact stories**

# Environment

How Teradata is propelling American Airlines' sustainability journey

American Airlines (AA), one of the largest airlines in the world, safely transports 164 million passengers annually, averaging 6,800 flights per day to more than 365 destinations in 61 countries. As part of its goal to achieve Net Zero emissions by 2050, AA sought to better harness its data to address the operational inefficiencies contributing to fuel burn.

AA was seeking a robust analytics platform that could measure more than 300 variables and harmonize data from dozens of systems to

accelerate data-driven decisionmaking. VantageCloud on Azure and ClearScape Analytics<sup>™</sup> provided AA with the functions needed to analyze data in near real time, then use those insights to optimize demand planning, flight plans, and other critical operations.

For example, by leveraging insights on weather conditions, altitude, flight paths, and other metrics, AA is now able to quickly adjust en route logistics to increase efficiency. As a result, the airline has saved

**8.4M** 

gallons of fuel saved since 2020

80,000+

MTCO<sub>2</sub> emissions avoided

more than 8.4 million gallons of fuel since 2020. That translates to just over 80,000 metric tons of CO<sub>2</sub> emissions avoided. Our powerful analytics have also helped AA optimize arrival fuel (the extra fuel carried on an aircraft), significantly reducing weight to improve fuel efficiency. Together with other operational improvements, AA's data modernization strategy has set them on a path to achieving their goal of saving 50 million gallons of jet fuel by 2025.

# 

American

0

A world worth traveling is a world worth protecting, and AA's destination is Net Zero



Alternation



About this report

About Teradata

ESG at Teradata

# Data People Stewardship Integrity Moving forward Appendices

### **ESG customer impact stories**

Social

How the State of Georgia leveraged Teradata to transform how children at risk are cared for

Georgia's Department of Human Services manages over 150,000 new child welfare cases annually. Prior to partnering with Teradata, the agency was struggling to use data to make critical decisions about child welfare cases.

When inputting data, case managers had to perform manual records checks across multiple databases on every person involved with the case. This slowed down the verification process, requiring 45 full-time case managers 91,000 hours of work per year. The process was not only time consuming, but it also left gaps in the data. For example, a single data entry error could mean a registered sex offender was not identified. To solve this problem, Georgia leveraged VantageCloud on Amazon Web Services to integrate data from six state source systems into a single platform. Data models within VantageCloud harmonized the data, providing case managers with a single, accurate view of each person connected to a case. The time to input new cases is now 5,000 hours per year, requiring only 2.5 full-time employees. This is a 94.5% reduction in processing time!

This dramatic change also means case managers have more time to devote to actually managing cases, enabling them to address children's



### teradata.


needs more quickly. Additionally, because data is available in real time, case managers are empowered to make quick decisions when time is of the essence. For example, if a person who's a potential threat to a child is released on probation, case managers can now respond quickly with appropriate interventions as needed.

By dramatically reducing administrative burdens and empowering case managers with better data, Teradata has helped the State of Georgia ensure at-risk children are more quickly placed into safe homes away from domestic abuse, registered sex offenders, and other potentially dangerous individuals.

# Doll

On a mission to promote selfsufficiency, safety, and wellbeing for all Georgians





Leadership letters
About this report
About Teradata
ESG at Teradata
Data –
Data –

Integrity

Moving forward

Appendices

### **ESG customer impact stories**

# Governance

How Teradata is helping Swedbank protect their "crown jewels"

Swedbank, a full-service bank serving the Nordic-Baltic region, uses data and analytics to ensure compliance, security, and trust. Swedbank's five million digitally active customers generate 1.7 billion customer interactions per year, creating massive volumes of customer data, which Swedbank calls their "crown jewels." Swedbank uses VantageCloud on Azure to integrate multiple sources of structured data (e.g., account information) and unstructured data (e.g., call center data), not only for regulatory reporting but to prevent money laundering and other risks. Deriving data from VantageCloud, Swedbank's anti-financial crime unit also gathers Know Your Customer (KYC) information to gain key insights into general customer activities and build use-case applications.

### teradata.

The bank leverages VantageCloud's performance, accuracy, and efficiency to comply with regulations, support anti-money laundering efforts across 18 different risk models, and bolster trust in the market. As demand for exploratory processes and risk modeling increases in the financial sector, VantageCloud's automation and monitoring mechanisms will enable Swedbank to respond quickly to industry challenges.

# $(\star)$

Calpini

# Enabling people, businesses, and society to grow



About this report

About Teradata

ESG at Teradata

# Data People Stewardship Integrity Moving forward

Appendices

# People

### Cultivating a people-first culture

Our people-first culture supports, connects, and unites our global team over a shared passion to better the world through the power of data. We're striving to create an environment where each employee is respected, valued, and empowered to thrive both professionally and personally. Fostering a diverse, inclusive culture isn't just the right thing to do; it's key to our success.

### In this pillar:

Our culture Diversity, equity, and inclusion Supporting our people Community outreach

# teradata.









About this report

About Teradata

ESG at Teradata

Data

People

Stewardship

Integrity

Moving forward

Appendices

Our company culture is firmly rooted in our commitment to diversity, equity, and inclusion (DEI) and our Core Principles.

Our Core Principles keep our company grounded as we adapt to a rapidly changing world. We believe cultural transformation is integral to business transformation and we look for ways to flourish as a company while upholding our principles.

**Our culture** 

In 2021, we launched Together Transforms Us, an initiative designed to strengthen our culture by elevating the voices of employees of diverse backgrounds in meaningful ways. Our cultural transformation is enabling us to better adapt to new challenges while renewing our commitment to our purpose, our strategy, and each other.



teradata.

# 2022 progress



Inclusion Community membership growth

+500







About this report

ESG at Teradata

Data

People

Integrity

Appendices

About Teradata


Stewardship

Moving forward


teradata.

### **Continuing our cultural transformation**

Activating transformation takes commitment, intention, and communication.



In 2022, we continued to build a culture of trust, individual empowerment, and mutual understanding through our Together Transforms Us initiatives.





### Together LIVE!

A three-hour virtual event that ignited the hearts, minds, and hands of all our employees around the world.

This cross-functional event reached over 3,600 of our employees, grounding our Core Principles in tangible actions and inspiring our employees to continue to develop through the power of storytelling.

Love Where We Work

A showcase of employee testimonials focused on what they love about working at Teradata.


Featured both internally and externally, these perspectives organically demonstrated our Core Principles, sharing top themes of people, culture, and belief in Teradata.

 $\langle \checkmark \rangle$ 

### Impact Story Series

A celebration of teams and individuals who exemplify our Core Principles and create positive change.

Employees were invited to submit stories for our Impact Story Series. We published 40 submissions on our culture site, where they received 70,000 views. From these stories, 3-4 employee Change Makers were selected to present at our quarterly all-company meetings.







### **Employee spotlight**

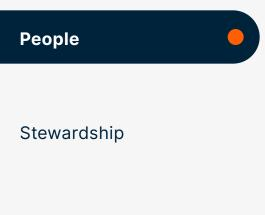
Leadership letters

About this report

About Teradata

ESG at Teradata

Data



Integrity


Moving forward

Appendices

# Connecting through treats and traditions

One employee is finding ways to celebrate people of diverse backgrounds. As part of her role, Zainab Ail Khadim drives employee engagement activities for Teradata's Global Delivery Center in Pakistan. In 2022, inspired by Teradata's ongoing culture transformation, Zainab saw an opportunity to foster a more inclusive environment by offering sweet treats to employees

in celebration of holidays, birthdays, anniversaries, and other celebratory events from all traditions. This small gesture has led to big impacts. By coming together to share treats, employees can appreciate other cultural traditions while feeling the holidays that are important to them are recognized.



### teradata.



# $\odot$

"For me, I love seeing the smile from each colleague when we celebrate a holiday or a special event that is important to them. It's also a small way to learn from one another as we celebrate our different backgrounds. It's just one example of how we grow together."

### Zainab Ali Khadim Senior Communication Consultant

2022 ESG Report





About this report

About Teradata

ESG at Teradata

# Data People Stewardship Integrity

Moving forward

Appendices

### **Continuing our cultural transformation**

Our Culture Champion Network and Culture SharePoint site have created connection points and resources to help bring culture to the forefront.

Building on our other successes, these channels have allowed us to harness the knowledge and feedback of employees from every business unit and global region to create change across our organization. We also continue to anchor on our Pledge to DEI, which encompasses our company-wide commitment to inclusion and anti-racism.

Our cultural transformation is an ongoing process driven by passionate people who are driven by their belief in Teradata and our collective purpose. As we embrace every new challenge and grow stronger together, we can see the results in the feedback we receive from our people and customers.



### teradata.



Encouraging all to speak up when they experience or witness intolerance, mistreatment, incivility, or conscious/unconscious bias



Asking ourselves, "Do our actions and words reflect the value of inclusion?"



Initiating meaningful, complex, and sometimes difficult conversations with colleagues



Ensuring an inclusive environment for all



Moving outside our comfort zones to learn about the experiences and perspectives of others



About this report

About Teradata

ESG at Teradata

Data



Stewardship

Integrity

Moving forward

Appendices

Work has become something we do rather than something we go to.

COVID-19 accelerated workplace trends, creating new opportunities for meaningful change. Since the pandemic, our employees have continued to ask for more workplace flexibility, and, in 2022, we continued to strengthen our fully flexible work model across regions. Our approach not only differentiates us in a time when many companies have been asking employees to return to the office, but it also reinforces our culture and the trust we have in our people.

The future of work

Our Flex Workplace Policy embraces the understanding that different people work

best in different ways. The flexibility to choose what works for them, whether our offices, their home, or another remote setting, allows our employees to better balance individual productivity with collaboration while supporting personal wellbeing and creativity.

When we better align with the needs of our employees, we can better meet the needs of our business and the demands of new or ongoing global impacts. In 2022, we updated our Flex Time-Off Policy to allow all regular employees in the U.S., including nonexempt employees, to have access to unlimited time off.

### teradata.



# Women of Teradata expands its reach

Women of Teradata (WoT) is an Inclusion Community that provides women and female-identifying individuals with growth opportunities and a supportive network of peers they can look to when challenges arise.

Prior to the COVID-19 pandemic, members belonged to different chapters based on office location. In 2022, the North America group restructured to create a single chapter encompassing all the

Americas, enabling women of more diverse backgrounds to connect over shared experiences and support one another.

Additionally, members now represent a wider range of departments, including Sales, CS&S, Consulting, Marketing, Partnerships, Product, Finance, and more, enhancing networking and professional opportunities for women across the organization.

While restructuring to foster greater inclusivity, WoT (Americas) has redefined its mission around three key focus areas:

### **Awareness**

Bring awareness to what they are trying to achieve in their communities by promoting STEM education and increase hiring of women in key roles.

### Retain

Provide an opportunity to build a powerful WoT network that includes mentor/mentee opportunities and increases their ability to retain top talent.

### Grow

Provide professional development opportunities to WoT members so they can step into our full potential together.





About this report

About Teradata

ESG at Teradata

Data



Stewardship

Integrity

Moving forward

Appendices

### **DEI strategic plan**

Our three strategic focus areas guide our DEI action-oriented plan.

### $\sim$

### Cultivate

### Cultivate an inclusive culture for all

We strive to make Teradata a place where everyone feels included and free to bring their whole selves to work. We do this by involving everyone in allyship to build an inclusive culture.



### **Diversify our leadership**

We build for the future by identifying qualified candidates and establishing a diverse pipeline of talent for leadership positions, including underrepresented groups.



## teradata.

# ြ

**Our DEI commitment:** To increase diversity

in our people manager roles

# Provide

### **Provide enablement**

### and transparency in DEI

We're establishing a global framework that fosters companywide consistency and local relevance by empowering a wide network of DEI champions across the company.

### **Corporate Equality Index**


Teradata has earned a perfect score of 100% on the Human Rights Campaign Foundation's 2022 Corporate Equality Index, the nation's foremost benchmarking tool measuring corporate policies and practices related to LGBTQ+ workplace equality.

### **Pride month**

Teradata participated in the Pride Parade and Festival in San Diego for the first time in 2022.

### **Pride Inclusion Community**

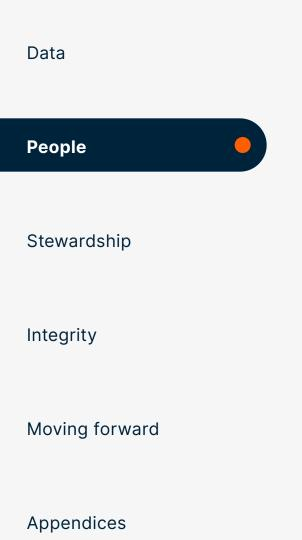
Our Pride Inclusion Community hosts an ongoing coffee chat series, providing opportunities to connect in a supportive environment.



About this report

About Teradata

ESG at Teradata



#### **DEI governance**

We believe our commitment to DEI is a foundational driver of our operations, culture, and working environment.

We enacted our first formal DEI commitment with our 2019 CEO Action Pledge for Diversity & Inclusion. We expanded this pledge with our executive leadership team members and employees committing to cultivate, implement, and share our actions to affirm our position as an anti-racist company. In action, we identify and eradicate any systems, values, behaviors, or processes that perpetuate systemic racism in support of a culture where racism is not accepted.

A network of support structures including the Teradata Board of Directors, DEI Advisory Board, and Inclusion Communities—enable the development and execution of our DEI strategy.

Established in 2020, our 17-member DEI Advisory Board includes a cross-functional and regionally representative team appointed by our executive leadership team. The DEI Advisory Board works to ensure that our organizational structures, policies, and practices are inclusive and equitable, driving the company's mission to eradicate racism and inequality in the workplace.

## teradata.

Diversity in people manager roles compared to 2021

# In 2022, our team:

- + Established goals for improving global representation of women and U.S. representation of racial/ethnic groups with qualified candidates for people manager roles
- + Analyzed our global DEI efforts to build a more inclusive global framework that accounts for regional differences while promoting consistency

+1.9%

Women (global) 23% **→ 24.9%**  +0.8%

15.8% **→ 16.6%** 

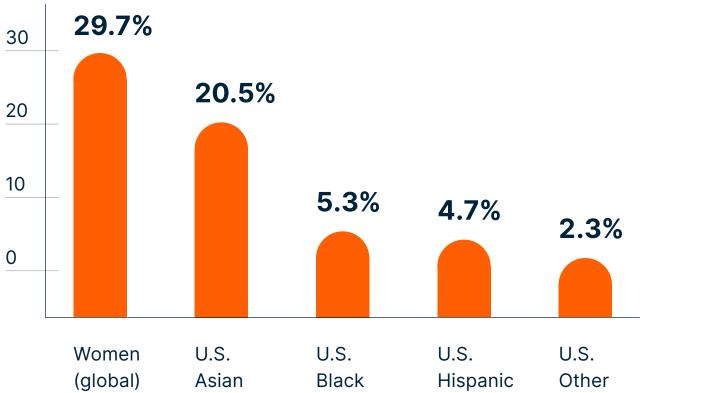
U.S. Asian

U.S. Black 3.5% **→ 4.9%** 

+0.2% U.S. Hispanic 3.5% → **3.7%** 

+0.1% U.S. Other 1.7% → **1.8%** 

Diversity in people manager roles as a percentage of total hires and promotions in 2022









About this report

About Teradata

ESG at Teradata

Data

People	
Stewardship	
Integrity	
Moving forward	
Appendices	

We're prioritizing DEI-related learning resources to cultivate a diverse and inclusive workforce.

Country Navigator

**DEI resources** 

0

This online tool highlights work styles across more than 90 different cultures. In 2022, we offered the masterclass, "Why Inclusion is the One Skill Above All Others," through Country Navigator to increase employee awareness of work preferences to create a work environment of trust, transparency, and psychological safety.

# ° ∠¢

Managing Bias

A required course for all employees, teaches employees to understand, recognize, and reduce the effects of bias at work.

# teradata.


# 

# Preventing Harassment and Discrimination

A required course to cultivate and maintain a workplace culture resistant to discrimination, harassment, and retaliation, and equip employees with the information and skills that promote intervention, empathy, and allyship.

## LinkedIn Learning

Employees can access DEI courses and learning modules through the professional networking site.









### **Building allyship**

Teradata's global network of employees and leaders work together to support, define, and integrate our DEI strategies into every aspect of our business.

To continue developing our inclusive workplace, we actively promote and practice allyship. Taking intentional action as an ally promotes a sense of belonging and safety, supports marginalized identities, and reduces bias and discrimination at Teradata and beyond.

We put allyship in action with eight employee-led Inclusion Communities, each of which is championed by an executive sponsor and supported by our DEI team. These groups provide resources, networking, and camaraderie for all employees who want to join or participate in sponsored events. Our Inclusion Communities also designate 10% of their allotted budgets for community service work to expand our impact on the communities in which we live and work. For example, in 2022, the Women of Teradata funded an extracurricular robotics program at a local school and sponsored two elementary robotics teams in California, providing young students with fun ways to explore STEM concepts.

In 2022, we took steps to revitalize several Inclusion Communities that had disbanded or experienced reduced engagement during the pandemic. We recognized that bolstering these groups would strengthen our allyship and DEI strategy while also providing new opportunities to make positive

# teradata.

impacts on the broader community. To revive our Inclusion Communities, we expanded our DEI team, reallocated budgets to support community initiatives, provided enablement for leaders, and developed standard operating procedures.

2021	$\rightarrow$	2022
Executive spor	nsors	
4		9
Inclusion Com	munity ever	nts
19		48
Inclusion Com	munity men	nberships

95

595

"We view allyship as core to our DEI efforts because everyone plays a role in building an inclusive culture."

#### Kate Scott

Senior Director of Diversity, Equity, and Inclusion





About this report

About Teradata

ESG at Teradata

Data



Stewardship

Integrity

Moving forward

Appendices

#### **Inclusion Communities**

Inclusion Communities drive awareness and collaboration to face societal challenges.

Asian American and Pacific Islander (AAPI)

Works to broaden inclusion, understanding, history, and culture of the AAPI community.

# Green Agenda

Harnesses Teradata's resources to promote environmental sustainability and encourages employees to reduce their own environmental footprint.



8

For employees based in India, this group focuses on promoting an inclusive workplace culture in which all forms of diversity are valued.



Supports a network of Hispanic associates and their allies and focuses on community outreach.

# teradata.

# **(7)** Teradata Alliance of Black Employees (TABE)

Provides a strong support structure for those of African ancestry and their allies.

# Veterans

Sponsors programs supporting U.S. active duty, military spouses, wounded warriors, veterans, and their supporters.

# Teradata Pride

Promotes awareness and inclusion through interactive events, social platforms, and safe space programs for LGBTQ+ employees and their allies.

# C Women of Teradata

Provides support for employees through education, professional development opportunities, networking events, and community involvement.









About this report

About Teradata

ESG at Teradata

Data



Stewardship

Integrity

Moving forward

Appendices

#### **Allyship Summit**

Our annual summit fosters allyship within Teradata and beyond.

Leaders from our Inclusion Communities hosted our second annual Allyship Summit in 2022 to promote the adoption of intentional behaviors that create a truly inclusive workplace. This event, which included three separate gatherings serving different time zones, engaged our employees with educational content, speakers, games, panel discussions, and speed networking.

#### **Session topics such as:**

Active Allyship, Your Inner Voice, Inclusive Leaders, The Only One in the Room, You Don't Look Gay, and Neurodiversity in the Workplace

#### **Regional themes included:**

Microaggressions and microaffirmations, allyship advocacy at work, and allyship in a hybrid working environment

Key highlights:

2,000+ attended

pre-recorded videos

9 keynote addresses

8 employee regional leadership positions panel discussions

49 employee volunteers

# teradata.

#### **Employee spotlight**

# Fostering inclusivity through youth literacy

An avid volunteer, Yenny Yang serves as a mentor to students in underserved communities near her home in Georgia. This includes an area known as "the most diverse square mile in America," where residents represent more than 60 countries and more than 60 languages and dialects.

Yang noticed that students lacked access to books with inclusive themes or characters representing diverse backgrounds. Empowered by Teradata's culture, she launched

her own nonprofit, Read4Unity, to promote childhood literacy by providing kids with access to more culturally responsive books. Ready4Unity donated over 4,000 diverse books to community partners in 2022.

To highlight these successes and inspire other Change Makers, Teradata featured Yang and her organization's achievements at our Allyship Summit in 2022.

# $\bigcirc$

"I have always been passionate about giving back to my community. It's a part of who I am. However, I have been amazed to witness Teradata's cultural transformation, which has given me a sense of empowerment and even more energy to make a difference—both at Teradata and in the communities I'm a part of."

**Yenny Yang** Global Program Manager











About this report

About Teradata

ESG at Teradata

Data

People

Stewardship

Integrity

Moving forward

Appendices

**Celebrating diversity** 

We celebrate the diversity of our people through events and awareness campaigns every year.

#### **Black History Month (U.S.)**

We celebrated Black history and community through dialogue, education, donation match opportunities, and live conversation with Opal Lee, the "grandmother of Juneteenth," and Dr. Linda Cureton, CEO of Muse Technologies.

#### International Women's Day and Women's History Month

We reinforced our commitment to equity and inclusivity by celebrating the contributions of women to our company, and investing in career advancement. Our 2022 celebration included a #BreakTheBias Instagram filter and live discussions with women leaders at Teradata and their allies.

#### Earth Day

Our Green Agenda team hosted three live events to promote employee awareness of sustainability topics. Employees gained a deeper understanding of Teradata's current environmental initiatives and goals while learning what they can do as individuals to support environmental sustainability.

#### **Pride Month**

To commemorate and honor the movement for LGBTQ+ rights, and the path still ahead, our employees marched in the San Diego Pride Parade for the first time, and our celebration included trivia with a live discussion on pride history.

# teradata.

#### Juneteenth

2022 was the third year Teradata recognized Juneteenth as an official company holiday. The celebration included additional donation match opportunities, a 2.5-mile remembrance walk in honor of the two and a half years it took for all slaves to be freed following the Emancipation Proclamation, and a live conversation with DEI guru and historian Joy Stephens on the history and significance of Juneteenth.

#### Women's Equality Day

In recognition of the day, the Women of Teradata team in APJ presented a discussion on imposter syndrome.

#### **Hispanic Heritage Month**

Throughout the month, we celebrated the achievements and contributions of Hispanic and Latinx individuals around the world. Events included a discussion with Sofia B. Pertuz, PhD, SHRM-SCP on understanding various aspects of Hispanic/Latinx identity, exploring stereotypes and challenges, and delving deeper into shared values and opportunities.

#### **Black History Month (U.K.)**

During this month-long celebration, we honored the contributions of those of Black descent. Our TABE Inclusion Community hosted an event where employees gathered to learn about Black history in the U.K. from guest speaker Roianne Need.

#### Diwali (India, Malaysia, Singapore)

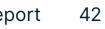
For this important Hindu holiday, we spread awareness through educational materials, shared smart allyship tips, and held a fun rangoli drawing competition hosted by the AAPI Inclusion Community.

#### Veterans Day (U.S.)

Following a reinvigoration of the Teradata Veterans Inclusion Community, Veterans Day provided a perfect opportunity to honor our Teradata veterans and grow our network of service members and allies within the Teradata community.







About this report

About Teradata

ESG at Teradata

Data



Stewardship

Integrity

Moving forward

Appendices

#### Supporting our people

We value the talent and effort our people bring to Teradata every day.

Creating a people-first culture means listening to our employees across the globe and taking purposeful action to support them in all aspects of their lives. To this end, we take the time to evaluate our practices to ensure our people always remain our No. 1 priority.

We regularly seek employee feedback to understand what we're doing well—and where we can improve. Our quarterly Pulse Surveys and annual Engagement Pulse Surveys gather insights into how we're performing as a company and what could be improved to further meet the needs of our employees.

Our 2022 Engagement Pulse Survey results were positive, with a one-point increase in our Engagement Index compared to 2021. This marked an eight-point total increase since we introduced the survey in 2019.

# teradata.

### Improvements to our inclusion and belonging score

## 2022 Engagement Pulse Survey results<sup>4</sup>

Participation



76 Engagement Index<sup>5</sup> 75 points (2021) - 76 points (2022)

+2 satisfaction

+2 recommend

╋ inclusion

belonging

+1ethics



<sup>4</sup> Employees respond to statements on a five-point scale (Strongly Disagree, Disagree, Neutral, Agree, and Strongly Agree), each of which has a designated point value. A weighted average was calculated to provide scores for each category.

<sup>5</sup> Based on responses to the questions, "How happy are you at Teradata?" and "Would you recommend Teradata to a friend?"





About this report

About Teradata

ESG at Teradata

# Data People Stewardship Integrity

Moving forward

Appendices

#### **Employee benefits and well-being**

Our holistic benefits program is designed to support all facets of employee well-being.

Our people-first philosophy guides our approach to employee benefits. By taking a holistic approach to well-being, we enable our people to live more fulfilling, purposeful lives. As a company that employs diverse populations across the globe, we also tailor our offerings to regional markets rather than taking a one-size-fitsall approach.

# Pillars of well-being

# Ų۶ Physical

Offerings that support the health and wellness of employees and their families through preventative care, ongoing care, and urgent care.



# teradata.

## **Financial**

Programs to help employees to manage financial commitments, establish financial goals, protect against risk, and save for future needs.

# **Emotional**

(::)

Resources to support emotional well-being, promote self-care habits, and foster a sense of meaning and purpose.

# Social

Opportunities and time off to nurture personal relationships, build a sense of belonging, and enjoy life.











About this report

About Teradata

ESG at Teradata

Data



Stewardship

Integrity

Moving forward

Appendices

**Benefits expansion** 

In support of our people-first culture, we added or expanded benefits and programs in 2022.

**Expanded Flex Time-Off Policy** 

(U.S.) We expanded our unlimited time off benefit to include all regular U.S. employees (full time, part time working more than 20 hours per week, and including both exempt salaried and nonexempt hourly).

Wellness coaching (global) To provide our employees with easy access to wellness resources, we've partnered with Wellness Coach, an online holistic wellness platform that provides wellness content, coaches, and classes that support mental and physical well-being.

Self-Care in the Face of Trauma training (global) As part of our Employee Assistance Program, employees learned about trauma types, impacts, reactions, and selfcare techniques in a counselor-led group session.

Maternity benefits enhancements (Philippines) We expanded maternal healthcare coverage to include reimbursement for labor and delivery expenses.

# teradata.

To promote well-being and work-life balance, we continue to observe the following practices:



#### Half-day Fridays

In effect June through August, a longer weekend allows our employees more time for personal pursuits and promotes self-care.



#### Well-being days

Occurring once per quarter, our company-wide days off provide all employees with time for personal and professional development and well-being priorities.



#### **No-meeting Fridays**

Providing our employees with uninterrupted time to catch up or plan the next week helps promote a positive work culture.

## À

#### Birthday day off

We encourage all our employees to spend their birthday as they choose and free from work obligations.

## **Insurance for additional** dependents (India) As part of the medical coverage offered through our insurance provider, employees can now cover four children instead of two at no additional cost.

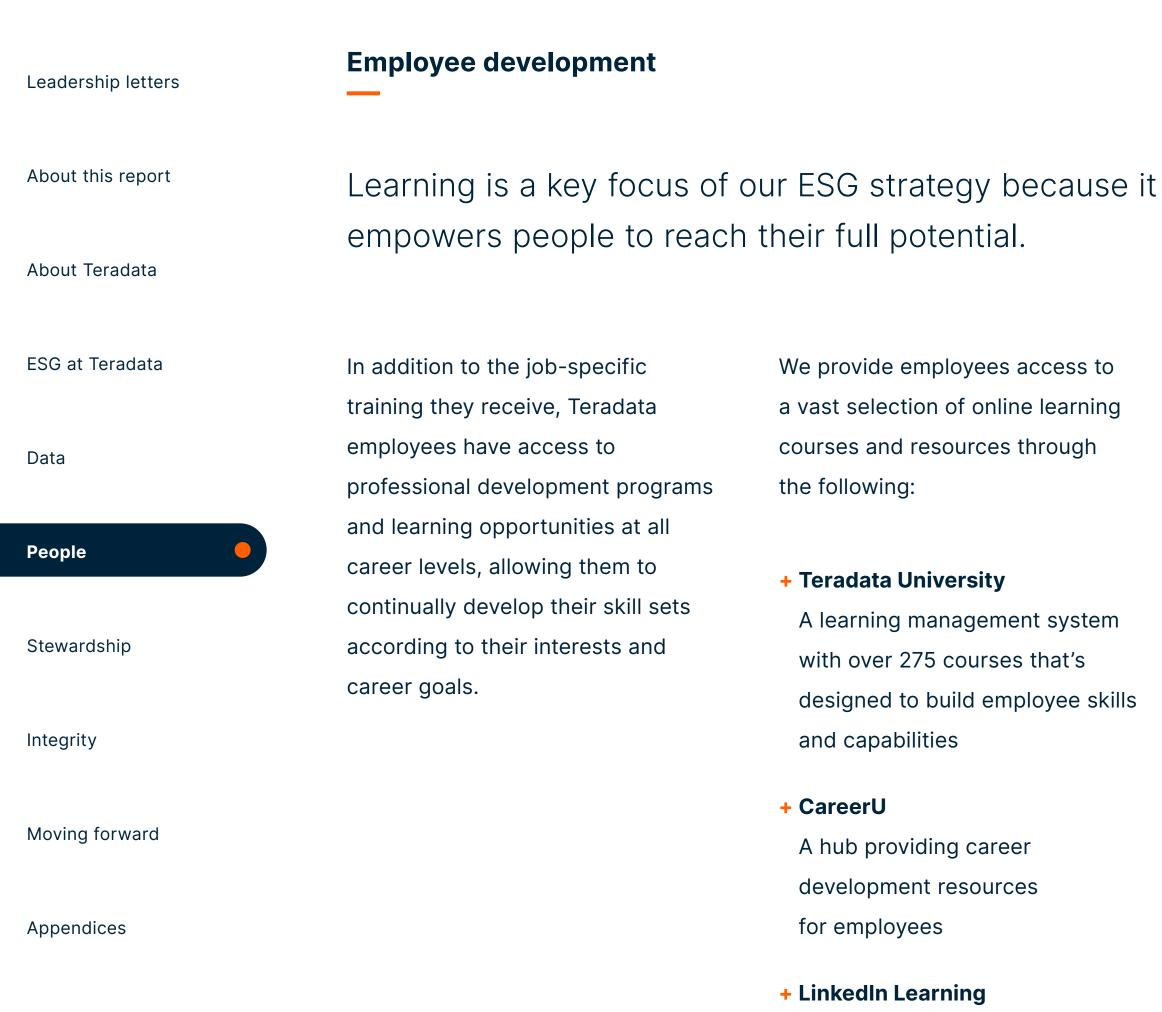
#### **Expanded Voting Time-Off Policy**

(global) We've expanded our voting policy, previously only available in the U.S., to our global population, providing our employees up to eight hours of dedicated time per year to exercise voting rights.

**Employee Stock Purchase Plan** (ESPP) (Peru) We've expanded our ESPP to include employees based in Peru.







Access to the platform, which contains more than 16,000 courses in seven languages

# teradata.

In 2022, our employees logged 439,000 total training hours, averaging 60 hours per employee.

Our employees also learn from each other through performance enablement. To complement the formal year-end performance review process, our Quarterly Connects program provides employees and their managers additional opportunities to review milestones, offer feedback, and discuss opportunities for continued development and advancement.


These opportunities are available to new hires beginning on day one. During onboarding, new hires receive information related to Teradata's culture and our commitments to DEI, flex work environments, ESG, safety, ethics, community outreach and innovation. New employees and contingent workers are also required to complete Teradata's Code of Conduct, Harassment and Discrimination Prevention, and Security Awareness training courses within their first 30 days.

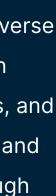
# Developing a pipeline of future talent

Our recruiting strategy attracts and engages new talent through our intern programs in the U.S. and India. We offer career development opportunities that can transition an internship into a long-term, permanent job position. These programs create a collaborative environment where interns of diverse backgrounds work together with cross-functional teams, mentors, and managers to build relationships and develop professional skills through meaningful work that benefits Teradata and our employees.

2022 ESG Report 46









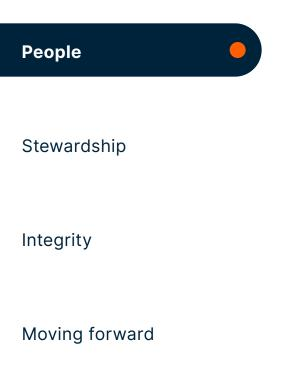


About this report

About Teradata

ESG at Teradata

Data



Appendices

#### Leadership programs

Our leadership programs provide aspiring leaders the skills, tools, and confidence to take their careers to new heights.

To cultivate talent within our organization, we offer a variety of programs designed to unlock the leadership potential in employees at all levels. From aspiring first-time managers to mid-level managers seeking executive roles, there's something for everyone.

# 32%

of leadership program participants were from underrepresented groups

# teradata.

#### **Our 2022 leadership development programs included:**

#### **Actionable Leadership**

Develops self-awareness, learning agility, communication, and influence skills through action learning (12week, five-session virtual program).

#### Launch into Leadership

Equips new managers with the tools needed to transition smoothly to their new role. Focus areas include manager mindset, driving performance, giving feedback, delegating effectively, and building an inclusive environment (12-week, five-session virtual program).

#### **Frontline Leader Impact**

Enables high-potential and highperforming frontline leaders to build skills related to emotional intelligence, critical thinking, feedback and coaching, delegation, and difficult conversations (fiveweek, five-session virtual program).

#### **Executive Development Program**

Accelerates the capabilities of high-potential and high-performing senior leaders pursuing strategically significant roles (nine-month blended program).

#### The Leader Experience

Refines self-awareness, adaptability, coaching, and influence skills of high potential and high-performing mid-level leaders (five-week, fivesession virtual program).







About this report

About Teradata

ESG at Teradata

Data
People

Stewardship

Integrity

Moving forward

Appendices

#### **Employee health and safety**

At Teradata, we're committed to protecting the health and safety (H&S) of Teradata employees, contractors, and vendors worldwide.

Our employees are our most important asset, and we prioritize health and safety in every area of our business to safeguard our employees and those we work with.

Our global H&S program guides all aspects of our business operations. We maintain the highest standards to ensure our employees feel secure and protected at work while also complying fully with all applicable laws and regulations. Our Policy and Team Safety Handbook applies to all Teradata operations and communicates our commitment to fostering a safe and healthy work environment, while providing employees with the resources necessary to manage, control, or eliminate safety and health hazards.

Under the direction of Teradata's Head of Global Security, site H&S coordinators and security teams supervise the implementation of standard operating procedures, manage site-specific communications, and provide indepth training on occupational hazards. In 2022, we did not receive any health or safety violations.

# teradata.





# 

"Corporate health and safety is a vital aspect of our business that ensures the well-being of our employees, customers, and partners. However, we recognize that each office and country we operate in has its own unique challenges and opportunities that require specific solutions, so we adopted a flexible and tailored approach. Our dedicated team of health and safety experts work closely with local managers and authorities to assess the risks, regulations, and best practices for each location as we aim to create a safe, healthy, and productive workplace for everyone."

#### **Robert Heyer**

Head of Global Physical Security and Safety

**Community outreach** Leadership letters About this report the human spirit. About Teradata ESG at Teradata programs. These programs have strengthened Data and the communities where we live and work. People Stewardship Integrity teradata. Moving forward

Appendices

# teradata.

We believe that giving back invigorates

Since 2008, we've been promoting community outreach through our Teradata Cares and Community Champions relationships among team members and helped them appreciate the interdependence between our company

# Cares

- + Strengthening communities where Teradata has a presence
- + Improving education to help build tomorrow's technologists and business leaders
- + Helping the environment by supporting global sustainability

#### **Teradata employees receive:**

+ Paid volunteer time

during a time of crisis.

+ Donation matching



We provide employees four days off per year to volunteer in their local communities, for a nonprofit organization of their choice, or to help a coworker

We match an employee's gift dollar for dollar to valid organizations, up to \$750 USD annually.

Through Teradata Cares, our employees are donating their time, money, and talent to causes that matter to them. Whether lending expertise to community organizations, participating in neighborhood cleanups or environmental restoration projects, assisting with disaster relief efforts, or donating to nonprofit organizations, our employees are making a positive impact on communities around the world.

Teradata Cares is made possible by our Community Champions, employee ambassadors who go beyond their day jobs to plan and organize program activities in their communities. They support volunteering, giving, peer support, and other initiatives to engage employees in giving back at the local level. We support more than 65 global champions with the training, support, and tools to make a positive impact, whether that be visiting a children's cancer hospital in Pakistan, tutoring children in India, or helping at a beach trash cleanup in San Diego.

In 2022, 20% of Teradata employees took advantage of the Teradata Cares program through volunteering and giving.


























About this report

About Teradata

ESG at Teradata

Data



Stewardship

Integrity

Moving forward

Appendices

**Community outreach impact story** 

Volunteering and giving to support our leaders of tomorrow.

#### Mentoring future leaders

Zelleh Husnain uses his paid volunteer time to mentor students from Riphah International University, Pakistan, on customer development.

Through this mentorship, students learn how to establish themselves as trusted advisors to their customers by understanding their needs and finding effective solutions to their business challenges.

# $\odot$

"What a great way to give back to future leaders of the world by mentoring! Thinking about customers is not a time-bound activity, it's an attitude that we need to bring daily. With the passage of time, under this heavily data-driven world, customer requirements are changing."

#### Zelleh Husnain

Regional Managed Services Partner



# teradata.



#### **Breaking down barriers**

We're committing resources to increase educational opportunities for students of diverse backgrounds to help break down barriers for young people who have been historically underrepresented in STEM fields. We offered our Diversity in Technology Scholarship program for the second year in a row to inspire future

technology and business leaders and pave the way for a more diverse workforce in the future.

Administered by Scholarship America, this global scholarship program is designed to provide women and other marginalized groups with pathways to higher education. It's available to students who are pursuing degrees in STEM fields (such as data science,

engineering, math, or chemistry), at colleges, universities, and technical institutes in countries with Teradata offices. In 2022, we presented six students from around the world, five women and one man, with awards totaling \$15,000 for the 2022-2023 school year towards tuition expenses.







Leadership letters	1
About this report	-
About Teradata	
ESG at Teradata	-
Data	e 1 1
People	-
People • Stewardship	- \ (
	 \\ ( }
Stewardship	- - - - - - - - - - - - - - - - - - -
Stewardship Integrity	)       

#### **Doing Good With Data**<sup>™</sup>

Teradata's philanthropy strategy, Doing Good With Data<sup>™</sup>, helps global nonprofit organizations use data and analytics to maximize their social impact.

This approach aligns Teradata's expertise and technology with the financial or talent resource needs of these nonprofit organizations.

To amplify our impact, we partner with DataKind, a nonprofit organization with a mission to harness data science and AI to serve others. DataKind connects social impact organizations with the data science resources, tools, and expertise they need to solve worldly challenges.

We celebrated the 10-year anniversary of our partnership with DataKind in 2022. In addition to collaborating on various events and activities, we sponsored DataKind's DataDive® Event on Global Food Security, where volunteer data scientists helped solve real-world problems related to access to nutrition for partner organizations using sophisticated analytics to unlock data insights.



# teradata.

Highlights from our decade-long partnership with

# DataKind


Over the years, Teradata has helped many mission-driven organizations solve tough challenges through the power of data. But according to Hillary Ashton, Teradata's Chief Product Officer, two projects were particularly impactful for her.

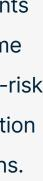
#### **Crisis Text Line**

Teradata helped increase data collection efficiency and improve response times for Crisis Text Line's nearly 50 million exchanged messages, an organization offering free mental health counseling via SMS.

#### **American Red Cross**

Teradata helped leverage data to prevent home fire accidents through the launch of a Home Fire Risk Map to target high-risk homes for fire safety education and smoke alarm installations.









About this report

About Teradata

ESG at Teradata

Data



Stewardship

Integrity

Moving forward

Appendices

**Teradata University for Academics** 

Teradata provides free access and resources for students and faculty.

For more than 20 years, we've been cultivating breakthrough thinkers and doers who leverage data to create business value. Teradata University for Academics, our webbased self-service data analytics learning platform, offers more than 140 free on-demand courses, lab simulations, and data and analytics certification courses.

Teradata University for Academics had another successful year in 2022.

- + Over 700 faculty members and 4,300 students from 600 schools in 65 countries accessed the platform.
- + Partnering with the University of Arkansas Walton College of Business has enabled free access to more than 32,000 students and 1,600 faculty members from 204 universities and 23 countries.

Since 2001, the platform has been accessed by:

5,000+

registered faculty members

2,700+

universities and high schools



- + Top free web-based courses include Teradata SQL, Introduction to Teradata Vantage<sup>™</sup>, Teradata Vantage 2.3, Teradata Advanced SQL Engine 17.10, and Teradata VantageCloud Lake WBT course.
- + New this year was access and training for Teradata-specific technical courses.

124

countries

# $\Theta$ Academic partnerships create Teradata-ready talent.


As part of our mission to cultivate the next generation of diverse candidates, we're pursuing new academic partnerships with targeted universities and high schools in under-resourced communities.

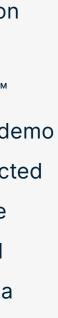
We partnered with Cristo Rey Atlanta Jesuit High School, a college preparatory school in Atlanta, Georgia, to provide free access to Teradata University for Academics to over 500 students.

We also provided free academic resources to all learners at Per Scholas,

a no-cost technical training center with a mission to advance economic equity through rigorous training for tech careers and to connect skilled talent to leading businesses.

Our academic program is undergoing a transformation in 2023, and will pilot the new ClearScape Analytics™ Experience, our hands-on demo site, to about a dozen selected universities nationwide. We also plan to pilot additional programs, such as Teradata student clubs, hackathons, and mentorships.











About this report

About Teradata

ESG at Teradata

Data

People

Stewardship

Integrity

Moving forward

Appendices

# Stewardship

Doing our part to build a more sustainable future

At Teradata, balancing economic success with environmental sustainability is integral to our business strategy. As a leader in one of the fastest growing industries in the world, we believe we have a dual responsibility to drive tech innovation while promoting environmental stewardship.

#### In this pillar:

Carbon footprint Energy Water Waste

# teradata.







# Leadership letters About this report About Teradata ESG at Teradata Data People Stewardship

Integrity

Moving forward

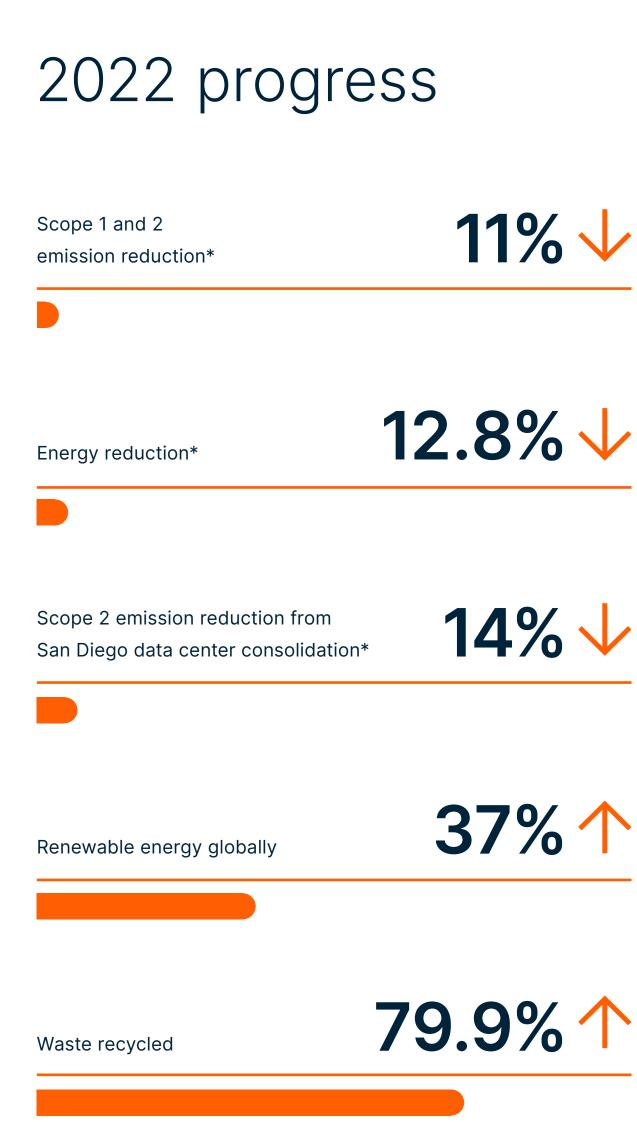
Appendices

#### **Environmental performance**

We're harnessing our strengths as a data-driven company to minimize our impact on our natural resources while also supporting sustainability initiatives beyond our organization.

We continued to reduce emissions, improve energy efficiency, and increase our recycling to minimize our impact on the environment.

We actively monitor our greenhouse gas emissions, energy consumption, water usage, and waste generation so we can identify areas of improvement to better align with sustainability best practices. We're also improving operational accountability through reporting and audits.



\*compared to 2021

# teradata.

# 79.9% 1

Goals: Net Zero by 2050 (all scopes)

Carbon neutral by year-end 2024

(Scope 1 & 2)

34%

**Emission reduction\*** by 2025 (Scope 1 & 2)

30%

Energy reduction\* by 2025

Supplier spend taking targeted emission reduction by 2025 (Scope 3)





Leadership letters	Carbon footprint
About this report	We've increase
About Teradata	carbon footprin inventories: Sco
ESG at Teradata	The call for climate act to affect the global environment
Data	society, and economie and manage our impac
People	our carbon footprint ac GHG Protocol, a set of recognized standards
Stewardship	and reporting GHG em
Integrity	Using the GHG Protoco framework, our team h analyzed, tracked, and
Moving forward	Scope 1 and Scope 2 e year-over-year since 2
Appendices	

eased our transparency by expanding our print disclosure to include all three GHG Scopes 1, 2, and 3.

ate action continues bal environment, onomies. To monitor impact, we measure print according to the set of internationally dards for quantifying HG emissions.

Protocol team has ed, and reduced ope 2 emissions since 2008.

To further strengthen our carbon accounting process in 2022, we recalculated our Scope 2 historic emissions using updated emissions information and calculated Scope 3 emissions for our full value chain for the first time.

To align with best practices, our Scope 2 values were updated utilizing the EPA's revised **Emissions & Generation Resource** Integrated Database (eGRID) data for all reporting years. As a result, our data values as previously reported differ from historic data values in this report to reflect the implementation of the revised eGRID data into our emissions analysis.


## teradata.

We calculated our Scope 3 emissions for 2021 and 2022 for the first time using the GHG Protocol's Scope 3 Calculation Guidance document for each applicable Scope 3 category. Our 2022 Scope 3 values are a more accurate estimation compared to 2021, as we leveraged more detailed information from our value chain and applied more accurate emission factors. For more information about the impacts of our Scope 3 calculation changes, please see Appendix F: Scope 3 Variances.

#### Carbon footprint summary (MTCO<sub>2</sub>)

	2020	2021	2022
Scope 1	177	100	28
Scope 2	11,955	11,290	10,148
Scope 3	Not calculated	224,819	71,714
Total Scope 1 & 2 emissions	12,132	11,389	10,176
Total GHG emissions	12,132	236,208	81,890





Leadership letters	Scope 1 emissions	
About this report About Teradata	In 2022, we decreased our S compared to 2021.	Scope 1 emissions by 72%
ESG at Teradata	The GHG Protocol defines Scope 1 emissions as direct emissions from company-owned and controlled	We significantly reduced our Scope 1 emissions by closing a large facility that consumed natural gas and had
Data	resources, and for Teradata, this includes stationary combustion	a diesel backup generator.
People	sources (e.g., fuels, heating).	

Integrity

Stewardship

Moving forward

Appendices

teradata.



## Scope 1 (MTCO<sub>2</sub>)

	2020	2021	2022
CO <sub>2</sub>	176.77	99.46	28.03
N <sub>2</sub> O	0.09	0.05	0.01
CH4	0.10	0.05	0.01
Total Scope 1	176.96	99.56	28.05

2022 ESG Report 56





**Scope 2 emissions** Leadership letters About this report In 2022, we decreased our Scope 2 emissions by 10% compared to 2021. About Teradata The GHG Protocol defines Scope Our San Diego campus, which ESG at Teradata 2 emissions as indirect emissions houses our company headquarters from the generation of purchased and our only owned data center, accounts for a large portion of our energy supplied by a utility provider. Data Teradata's Scope 2 emissions Scope 2 emissions. This data center consist of purchased electricity and underwent a large consolidation People are calculated based on our energy project, contributing to a 14% providers' location-based data. reduction in our emissions at the San Diego campus. Overall, our global Stewardship Scope 2 emissions decreased by Our efforts to conserve electricity and 10% in 2022 compared to 2021. optimize our servers, tools, and floor Integrity space has produced a continuous decrease in our Scope 2 emissions. Moving forward

Appendices

teradata.

#### Scope 2 (MTCO<sub>2</sub>e)

	2020	2021	2022
Total San Diego campus (owned)	8,683	8,203	7,047
Total leased facilities	3,272	3,087	3,101
Total Scope 2	11,995	11,290	10,148

 $\Delta$ 

~99% of our operational carbon footprint is from purchased electricity

Purchased electricity





Leadership letters	Scope 3 emissions	
About this report	A deeper understanding of c	our Scope 3 emissions is
About Teradata	fostering new opportunities	to reduce our carbon footprint.
ESG at Teradata	The GHG Protocol defines Scope 3 emissions as indirect	As a result of our first Scope 3 calculations, we better understood
Data	emissions, not included in Scope 2, that occur in the value chain of the reporting company.	the several data types, data sources, and the level of detail needed to reduce the various levels of
People	In 2022, we engaged a third-party	estimations for each calculation.
Stewardship	consulting firm to conduct our first Scope 3 inventory across all	Our 2022 Scope 3 calculations saw an increased level of granularity
Integrity	categories based on year-end 2021 data. The results identified that 12 of the 15 Scope 3 emissions categories	by subcategorizing and applying emission factors based on specific spend characteristics through
Moving forward	are applicable to Teradata's value chain. We used various emission	each subcategory. We observed a noteworthy variance in our value
Appendices	calculation methodologies, including a hybrid approach that incorporates data obtained directly from our value chain partners.	

# teradata.

of Teradata employees embrace a remote working model, reducing Scope 3 emissions generated by employee commuting.


#### Scope 3 (MTCO<sub>2</sub>e)

chain estimates for both upstream and downstream. For more information about the impacts of our Scope 3 calculation changes, please see Appendix F: Scope 3 Variances.

As we continue to refine our methodology, we'll identify additional emission reduction and value chain engagement opportunities.

~90%

	2021	2022
Category 1: Purchased goods and services	185,150	33,780
Category 2: Capital goods	22,845	1,187
Category 3: Fuel- and energy-related activities (not included in Scope 1 or Scope 2)	NA	178
Category 4: Upstream transportation and distribution	1,588	1,451
Category 5: Waste generated in operations	26	264
Category 6: Business travel	2,809	6,706
Category 7: Employee commuting	1,237	5,977
Category 8: Upstream leased assets	548	NA
Category 9: Downstream transportation and distribution	3,487	632
Category 11: Use of sold products	7,103	20,841
Category 12: End-of-life treatment of sold products	26	698
Total Scope 3	224,819	71,714





eadership	letters
-cuuci sinp	ICTCI 5

#### Energy

About this report

About Teradata

ESG at Teradata

Data

People

Stewardship

Integrity

Moving forward

Appendices

By reducing our physical footprint, we've also cut our energy consumption.

In 2022, we downsized the San Diego data center by consolidating floors and systems and switching to a monitor-and-control technology system. By reducing our physical footprint, we've taken another step towards our goal to achieve Net Zero emissions.

Critical to our business infrastructure, our San Diego data center and campus currently serve as our main driver of energy consumption, accounting for approximately 83% overall. We continuously monitor electricity consumption from our San Diego campus and leased facilities to increase energy efficiency and explore renewable energy opportunities.

# Energy consumption (kWh) Total San Diego campus (owned) Total leased facilities Total energy consumption (kWh) % renewable energy (San Diego campus) % renewable energy total (leased facilities) Total % renewable energy

# teradata.

2020	2021	2022
36,000,636	34,010,966	29,217,522
5,400,857	6,152,640	5,803,000
41,401,493	40,163,606	35,020,522
40.0%	40.0%	44.5%
2.0%	2.1%	0.7%
36.5%	34.2%	37.2%

Global physical footprint reduction over the years

2018 2022  $\rightarrow$ 

Total number of owned data centers globally

18

Leased facilities

97

38

The 2022 consolidation of our San Diego data center resulted in:

> ~300 systems retired

둔중

370+

migrated and consolidated active systems

14%

decrease in data center electricity usage

2022 ESG Report 59





**Renewable energy** Leadership letters About this report Integrating renewable energy is key to achieving our Net Zero goal. About Teradata Electricity is generated from a We look for additional renewable ESG at Teradata variety of energy sources in the grid, energy opportunities with utility which vary depending on location providers for both our owned and and utility provider. Currently, we use leased facilities, as well as in our Data a mix of energy sources based on supply chain, where we chose a availability, stability, and reliability, data center provider in Las Vegas People and are seeking ways to increase that runs on 100% solar energy. the amount of renewable energy Stewardship in our electricity consumption to diversify our energy portfolio and mitigate reliance on fossil fuels. Integrity

Moving forward

Appendices



teradata.



37% of our overall electricity use in 2022 was from renewable energy sources.

2022 ESG Report





About this report

About Teradata

ESG at Teradata

Data

People

Stewardship

Integrity

Moving forward

Appendices

As global citizens, we share a responsibility to prioritize water conservation.

Teradata's San Diego headquarters is in a semi-arid region that may become increasingly vulnerable to water scarcity. We understand that, in addition to impacting our business, water availability also impacts other industrial, agricultural, and residential users in our community. By being a responsible steward of our water use, we can help preserve this critical resource for everyone.

Water


Cooling systems account for most of Teradata's water use. Cooling needs are highest at our San Diego data center, where servers produce heat as they run continuously to process significant amounts of data and queries. In 2021, while one of our cooling system chillers was being fixed, we had to use a temporary chiller, which was not as efficient. This resulted in a temporary increase in water usage. Once the situation was corrected, our water consumption dropped slightly below 2020 levels. Although cooling needs are dependent on outside temperatures, we expect to see a further reduction in water use as we consolidate additional floors at the San Diego campus.

We have no known discharge of wastewater other than into municipal wastewater disposal systems and have not been subject to any fines or violations.

# teradata.

#### Water consumption (m<sup>3</sup>)

	2020	2021	2022
Total San Diego campus (owned)	36,587	41,925	36,168
Total leased facilities	4,914	2,416	578
Total water consumption (m <sup>3</sup> )	41,501	44,341	36,746



About this report

About Teradata

ESG at Teradata

Data

People

Stewardship

Integrity

Moving forward


Appendices

Reducing waste is not only creating operational efficiencies, but also contributing to a more sustainable, circular economy.

Our San Diego campus generates paper, plastic, metal, glass, wood, and kitchen waste, along with general office waste. We continually examine our sourcing, usage patterns, and disposal methods to identify innovative ways to limit our consumption and reduce waste generation. Currently, we're stepping up our efforts to reuse materials and leverage recycling outlets, where possible, to reduce the amount of waste going to landfills.

Waste

In 2022, our San Diego campus generated 145,176 kg of regular ongoing and one-time waste, an increase in 2022, due to construction activities around the consolidation of our San Diego data center. In anticipation of this increase, we ramped up our recycling efforts. As a result, we succeeded in recycling 79.9% of our total waste, including that produced by the consolidation.



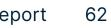
# teradata.

Our San Diego headquarters integrates additional recycling measures, such as fluorescent lamps, batteries, toner cartridges, and green waste from landscaping. We prioritize the use of bulk packaging across our supply chain, where possible, and our procurement teams collaborate with our manufacturing suppliers to reuse shipping materials, maximizing the life of our wooden crates and pallets used for product delivery. Once products reach their destinations, we recycle shipping materials, including cardboard and plastic.

#### Operational waste (San Diego, CA)

	2020	2021	2022
Total waste (kg)	69,977	85,027	145,176
Total recycled waste (%)	30.2%	74.2%	79.9%

2022 ESG Report



About this report

About Teradata

ESG at Teradata

Data

People

Stewardship

Integrity

Moving forward

Appendices

## We're leveraging a strategic partnership to minimize hardware waste.

**Product hardware reuse and recycling** 

We reuse hardware for spare parts to maintain customer system availability and reduce our capital infrastructure needs. To support our reuse and recycling efforts, we've partnered with Lifespan Technology, an IT asset disposition company, for the last seven years. Lifespan is certified by the Global Electronic Industry Environmental Recycling and Worker Health and Safety Standard, as well as ISO 14001, which sets standards for environmentally friendly and mature end-to-end processing

of IT hardware use and disposal. Lifespan supports our efforts to properly dispose of hardware at the end of life. Reusable parts are refurbished, unusable components are repurposed, and metals are turned into recyclable products.


295

servers reused, keeping 25,500 kg of hardware from the landfill

559

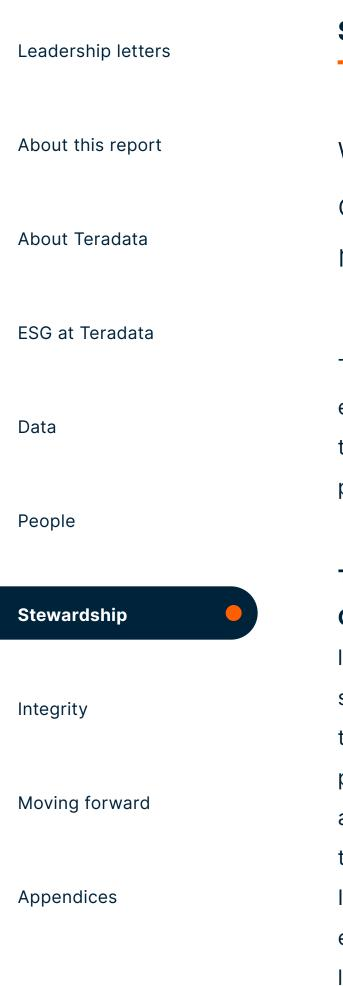
servers recycled for a total of 49,000 kg

# teradata.









#### Sustainability in action

We believe we can have the greatest impact as a company when we empower our people to create meaningful change.

That's why we actively support employee groups around the world that are working to protect the planet in a variety of ways.

#### The Green Agenda Inclusion

**Community**, a group of thought leaders who are passionate about sustainability, applies IT solutions to solve environmental problems, promotes environmental awareness, and educates employees on how to reduce their carbon footprints. In addition to organizing Earth Day events and other activities, they also look for opportunities that enable Teradata to have the biggest impact.

For example, the group partnered with Tree Nation, an organization that mobilizes companies and citizens to help reforest the world, to create the Teradata Forest.

Through this program, our company and employees together have donated 17,800 planted trees covering 16.8 hectares around the world, equivalent to roughly 3,500 tons of captured  $CO_2$ . In addition to fighting climate change and increasing biodiversity, the trees also provide medicines, insect repellent, nutrition, and other benefits to local communities.

# teradata.



Another employee group that's dedicated to sustainability is the **Green Warriors**, a group based in India to help protect the environment, aligned with the government of India's "Green Goods Deeds" campaign. Through outreach, education, and activities, the group is empowering employees to live more sustainably and incorporate eco-friendly habits into their day-to-day lives. Teradata now has over 200 Green Warriors adopting activities to reduce their carbon footprint, save energy and water, and eliminate single-use plastics.







About this report
About Teradata
ESG at Teradata
Data
People
People

## Stewardship



Moving forward

Appendices

# Integrity

Building accountability through ethics and transparency

Our commitment to ethics and integrity guides our actions to do right by our employees, shareholders, partners, and customers. Operating with transparency and honesty enables our success as a company and ensures we're accountable to each other. Through our governance structure and policies, we cultivate a highly moral and ethical culture in which our employees and suppliers can thrive.

#### In this pillar:

Corporate governance Ethics and compliance Transparency Risk management Responsible supply chain

# teradata.





**Corporate governance** Leadership letters About this report Our ethos of diversity is reflected in our Board of Directors and Executive Leadership Team, who uphold the highest standards About Teradata of governance. ESG at Teradata **Board of Directors** Teradata's board has nine directors, eight of whom are independent, who govern the affairs of the Data company. Our board-level committees oversee our strategies, operating plans, risk management, and financial objectives. People Nominating and **Compensation and** Audit Committee Stewardship **People Committee** Oversees accounting and **Governance Committee** financial reporting processes Oversees compensation of Oversees director and audits of Teradata's executive officers and the Integrity financial statements and company's strategies and progress related to people internal controls. Moving forward management, including talent of the board and its management and development, Appendices corporate culture, pay equity,

# teradata.



talent acquisition, employee

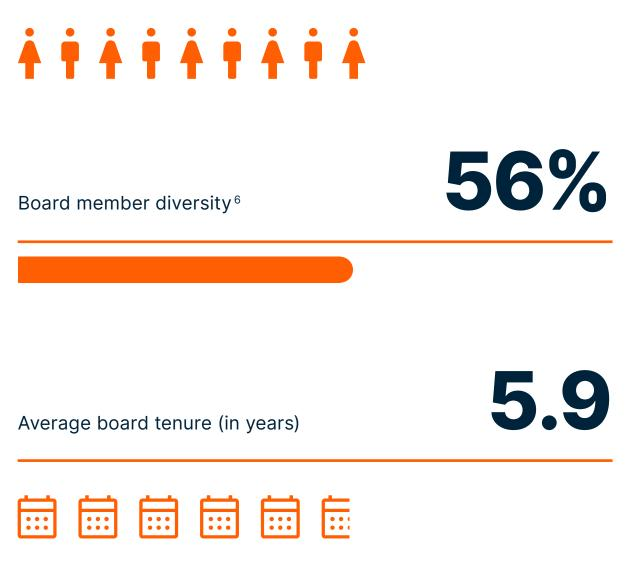
engagement, and DEI practices.

compensation, board member recommendation, compliance with Corporate Governance Guidelines, and the activities committees, including those related to ESG.

#### **Executive Leadership Team**

Our Executive Leadership Team (ELT) comprises nine team members who bring a wealth of expertise to our operations. The representation of our team reflects our devotion to diversity, as we've achieved gender parity, added a person of color, and included LGBTQ+ representation on our ELT. Additional board information is available in our Proxy Statement, and more detailed ELT information is available on our website.

# Number of board members





Executive leadership team diversity<sup>6</sup>

<sup>6</sup> Underrepresented groups, including women









Leadership letters	Ethics and compliance	
About this report	By prioritizing ethical conduct, we're	building a culture
About Teradata	of integrity that creates value for eve	eryone.
	As a cornerstone of our business	2023 TERADATA CORPORATION CO
ESG at Teradata	functions, integrity sets the	Rising Above
	foundation on which our standards	
Data	of proper conduct unfold. Upholding	
	best-in-class business integrity	
People	practices means ensuring everyone	
	adheres to our ethical standards.	
	This includes internal and external	
Stewardship	stakeholders and business partners.	
Integrity		



WWW.ETHISPHERE.COM

We're honored to be recognized for the 13th consecutive year as one of the 2022 World's Most Ethical Companies

1005

# teradata.

Moving forward

Appendices

## Code of Conduct

RATION CODE OF CONDUCT teradata.

Our <u>Code of Conduct</u> is continually reviewed and updated to reflect our company's values. We also provide in-depth training for specific roles throughout the year and make toolkits and reference guides available through our dedicated intranet site.

#### **Topics include among others:**

- + Nondiscrimination
- + Anti-harassment
- + Non-retaliation
- + Conflicts of interest
- + Insider trading
- + Record keeping
- + Bribery and corruption
- + Competing fairly
- + Data protection
- + Proprietary and confidential information

Available in <u>17 languages</u>





About this report

About Teradata

ESG at Teradata

Data

People

Stewardship



Moving forward

Appendices

#### **Ethics and compliance governance**

To complement our Code of Conduct, designated teams manage our Ethics and Compliance program.

Led by our Chief Ethics, Compliance, and Privacy Officer, our Ethics and Compliance team collaborates with our employees and applicable board-level committees. These core leadership teams ensure that the program aligns with Teradata's policies and practices and all applicable laws. For example, we suspended all customer interactions and services with accounts in Russia in response to the Russian invasion of Ukraine to uphold our ethical standards and support the communities in which we operate.

To extend the reach of the Ethics and Compliance team to our employees, our Ethics Advocate program helps champion our policies and facilitate engagement and dialogue among employees regarding ethical issues.

50

ethics advocates globally

# teradata.

#### **Ethics reporting and investigations**

We uphold our ethical standards through a robust framework for reporting and investigating potential compliance violations.

We encourage all stakeholders to report any violations or concerns related to ethics and compliance to managers, the People Organization, an Ethics Advocate, the Teradata Ethics and Compliance office, or our third-party independent ethics helpline. Using these channels, employees can anonymously, and without fear of retaliation, discuss concerns or seek clarification on ethics and compliance policies, laws, and regulations.

All inquiries related to compliance violations automatically undergo investigation. Any significant inquiries and investigations will be brought to the attention of the

Ethics and Compliance team to determine whether a violation has been committed, what disciplinary actions will be imposed, and what remedial actions should be taken to prevent a recurrence. The Ethics and Compliance team partners closely with Teradata's Enterprise Risk and Assurance Services (ERAS) team and other organizations as appropriate to ensure investigations are thorough and effective. Our Audit Committee periodically reviews the status, handling, and determinations for all inquiry and investigation matters.

Our allegation reporting levels demonstrate our training and reporting mechanisms are

effective. In 2022, we conducted a benchmark to compare the number of reports we receive and our substantiation rate<sup>7</sup> against a 2021 benchmark conducted by Navex. Teradata's results against the median benchmark demonstrate a healthy environment for reporting concerns, with a slightly higher substantiation rate compared to the median benchmark. While the benchmark analysis indicates that our reporting channels are effective, we also found opportunities to increase communication and training materials to inspire greater confidence, knowledge, and awareness. There were no significant violations in 2022.







Leadership letters		

About this report

About Teradata

ESG at Teradata

Data

People

Stewardship

Integrity

Moving forward

Appendices

#### Transparency

Transparency reinforces trust and embodies our Core Principle of accountability.

The increased focus on the evolving ESG landscape allows us to share how we put sustainability and ESG into action and will continue communicating initiatives that are relevant to our company as ESG topics expand or shift.

Throughout 2022, we enhanced ESG transparency in our annual Proxy Statement, elaborating on various matters related to ESG, including board member qualifications and demographics, investor and shareholder outreach, and risk management.

We increased alignment with the recommendations of the Task Force on Climate-related Disclosure (TCFD), submitted our 11th annual CDP<sup>®</sup> Climate Change response, and published our annual Communication on Progress for the UN Global Compact, in addition to participating with EcoVadis® and Dow Jones Sustainability<sup>™</sup> Index.



# teradata.

## Transforming through transparency

## We earned a Bronze medal in 2022 with notable improvements across all our scores.



The EcoVadis assessment provides additional transparency for our customers and insights on what we can do to improve.

#### We increased our CDP score from a D to a C in 2022.



Based on careful review of our CDP results, Teradata team members implemented changes that not only improved our CDP score, but also aligned our internal processes for the new Scope 3 carbon inventory results and this year's enhanced TCFD disclosure.





Leadership letters	Stakeholder engagement	
About this report	Ongoing engagement with	stakeholders demonstrates
About Teradata	our commitment to accour	ntability and transparency.
ESG at Teradata	Throughout the year, we engage formally and informally with our stakeholders to share priorities,	In addition, we serve as a member of the Information Technology Industry Council, the premier
Data	gain feedback, and discuss trends and developments that are relevant	global advocate for our industry. As a member, we participate in
People	to our industry. We practice transparency and accountability	industry-wide collaboration with worldwide governments and the
Stewardship	across our business by distributing information related to products, financial reports, and annual	World Trade Organization on policy that enables innovation.
Integrity	disclosures, including our annual ESG Report.	

By creating two-way channels for

dialogue with all our stakeholders,

we're able to turn constructive

feedback into actionable results

that create long-term value for

everyone involved.

Appendices

teradata.

Moving forward

## We don't contribute corporate funds or assets to any political candidates or political parties, including campaign committees and funds, caucuses, independent expenditure committees, or special interest groups engaged in lobbying activities. Our **Political Activity Policy** details our commitment to avoiding political contributions.



#### Stakeholder group

#### Investors and investment analysts

#### Raters and analysts

#### Customers

#### Employees

# Suppliers and vendors

## Industry associations

#### Communities

#### Engagement mechanism

Investor conferences, earnings calls, meetings, correspondence, voting, and proactive outreach for interactive discussions

Evidence submission, consultation, and management of feedback

Conferences, trade shows, business review meetings, customer satisfaction surveys, education and training events, inquiries, daily operations, and business development processes

Employee surveys, dialogue sessions, company-wide events, and conversations with managers and our People Organization

Contracting and auditing processes

Meetings, tools, resources, guidance, and alignment opportunities

Community and/or nonprofit events, financial giving, and volunteer and mentor programs



Leadership letters	Risk management	
About this report About Teradata	Our risk mitigation respons company's established risk	
ESG at Teradata	Our Audit Committee oversees the Enterprise Risk Management (ERM)	development of risk profiles, and ongoing evaluation of risk mitigation
Data	program, which is coordinated by the Enterprise Risk and Assurance Services (ERAS) team. The ERAS	efforts through key metrics. Enterprise risks are managed by RSC members who are sponsored
People	team, comprising knowledge specialists across strategy, IT,	by the ELT, the primary risk owners.
Stewardship	compliance, operations, and finance, is responsible for implementing risk management	By applying our five-step approach to risk management, we manage risks and opportunities in
Integrity	practices across Teradata.	accordance with our established risk appetite.
Moving forward	Additionally, the ERAS team facilitates a cross-functional Risk	
	Steering Committee (RSC), which is	

responsible for the identification and

assessment of Teradata's top risks,




 $\rightarrow$ 

**Identify** 

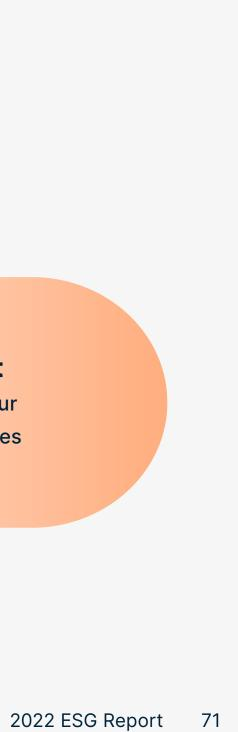
and metrics

risks led by data

# teradata.







Leadership letters	ESG risk registe	er
About this report		pproach to risk management considers inher Il as emerging conditions.
About Teradata		n as emerging conditions.
ESG at Teradata	Based on our risk a	ppetite, we've identified the following ESG-related risks and op
Data	俞	There may be increased scrutiny from governments, investors, regarding our ESG practices, and challenges in meeting future costs, expose us to new risks, or negatively impact our reputat
People		
Stewardship		We face uncertainties regarding complex, ever-changing laws, related matters, such as the EU CSRD and the anticipated SEC
Integrity –		
Moving forward	<b>L</b> =	Our business and operations could be disrupted by extreme we climate change.
Appendices		
		We depend on highly specialized employees and face competitiqualified employees.
		There are opportunities for revenue optimization through marked purpose to empower customers with better information, such a

# teradata.

## erent risk

#### opportunities:

s, raters, customers, and others re goals could lead to additional ation.

s, and regulations as well as other C climate regulations.

weather exacerbated by global

tition in hiring and retaining

rket wins that are consistent with our purpose to empower customers with better information, such as ESG analytics.





About this report

About Teradata

#### ESG at Teradata

Data

People

#### Stewardship

Integrity

Moving forward

Appendices

#### **Responsible supply chain**

By holding our suppliers accountable, we're helping to strengthen corporate citizenship across the supply chain.

Our global suppliers range from electronic manufacturing services, cloud services, software, facilities operations, and corporate services, such as advertising, legal, and staffing.

We view our suppliers as valuable partners in our operations and collaborate with them to create a responsible, resilient supply chain. We work closely to convey our expectations, monitor compliance, and take corrective actions where needed.

We hold our supply chain partners responsible for adhering to all applicable rules of law and maintaining high ethical, environmental, and social standards and practices. If noncompliance occurs, we manage instances on a case-by-case basis and implement appropriate corrective actions, such as remediation mechanisms or termination of the business relationship.

#### teradata.



We require our 4,000 suppliers to comply with our ethics standards, supporting ESG principles globally, set forth in the following documents:

#### Teradata's Code of Conduct

Teradata's Supplier Code of Conduct

Teradata's Code of Conduct for Business Partners

**Responsible Business Alliance Code of Conduct** 

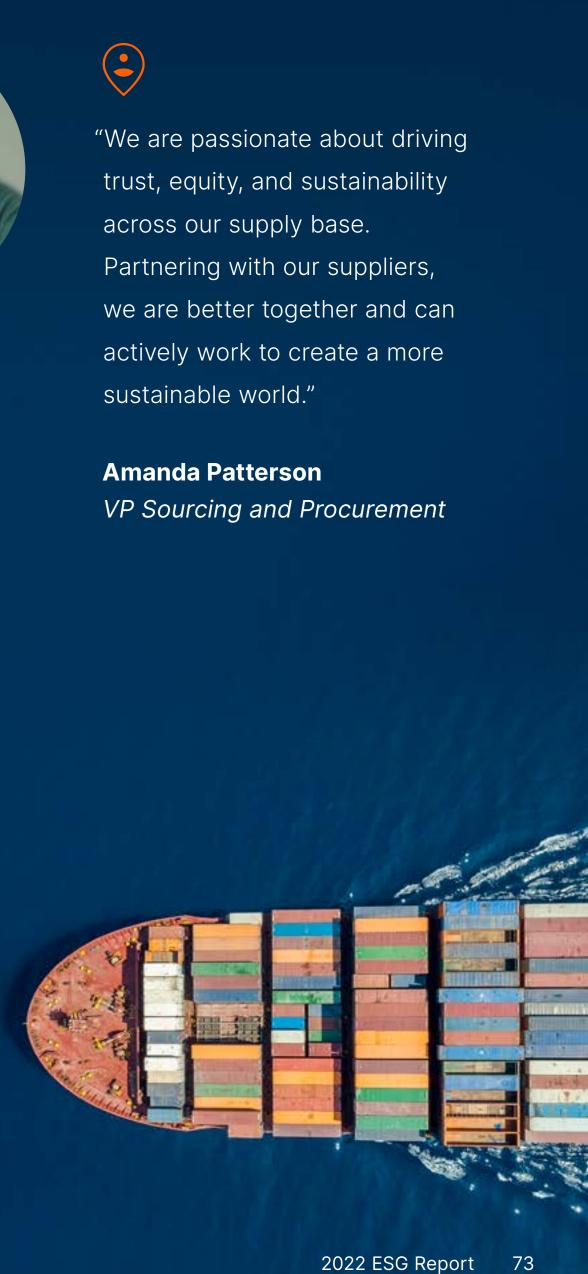
The United Nations Global Compact Principles

Teradata's Modern Slavery and Human Trafficking Statement

**Teradata's Conflict Minerals Policy** 

Anti-Bribery and Anti-Corruption Policy

**Privacy Policy** 



About this report

About Teradata

ESG at Teradata

Data

People

Stewardship

Integrity

Moving forward

Appendices

Responsible mineral sourcing

We strive to work with suppliers that source minerals responsibly and ethically.

Teradata is multiple supplier-tiers downstream from the smelters and refiners that provide materials used in our hardware components. As outlined in our Conflict Minerals Policy, we require our suppliers to use minerals (including tin, tantalum, tungsten, and gold) that have been sourced and processed in a responsible manner. We conduct due diligence processes in alignment with the five-step framework set forth in the Third Edition of the Organization for Economic Co-operation and Development's Due Diligence Guidance for Responsible Supply Chains of Minerals from Conflict-Affected and High-Risk Areas to monitor our sourcing practices and

teradata.

opportunities. In addition, we're a member of the <u>Responsible Minerals</u> <u>Initiative (RMI)</u> and incorporate the RMI and Responsible Minerals Assurance Process frameworks. We issue a Conflict Minerals Report annually, which is available on the <u>Securities and Exchange</u> <u>Commission's (SEC) website</u>.




Leadership letters	Sı
About this report	B
	C
About Teradata	0
ESG at Teradata	Те
Data	su
Data	div
	mi
People	LG
	his
Stewardship	ZO
	<u>Su</u>
Integrity	tha
integrity	ha
	ра
Moving forward	an

Appendices

#### upplier diversity

By partnering with suppliers who share our ommitment to diversity, we're strengthening ur supply chain—together.

eradata seeks to strengthen its upply chain by increasing its iverse vendor base, comprising inorities, women, veterans, GBTQ+ community members, storically underutilized business ones, and small businesses. Our upplier Diversity Policy affirms nat certified diverse suppliers ave the maximum opportunity to articipate in providing products nd services to Teradata.



#### teradata.

We recognize minority-owned businesses with certifications from a variety of thirdparty agencies and engage with industry-wide diversity organizations, including but not limited to:

- + National Minority Supplier **Development Council**
- + National LGBT Chamber of Commerce
- + Small Business Administration (or similar criteria in countries of operation)
- + Women's Business Enterprise National Council
- + National Veteran-Owned **Business Association**
- + Historically Underutilized Business Zones





About this report

About Teradata

ESG at Teradata

Data

People

Stewardship

Integrity

**Moving forward** 

Appendices

# Moving forward

Collaboration with partners large and small, global and local, has always been part of our approach to driving lasting and systemic change.







Leadership letters	Moving forward —
About this report	We're taking stock of what we've accomplished— and the work that's still to come.
About Teradata	
ESG at Teradata	In this report, you read about the many actions we took to bring our commitments and ambitions to life.
Data	While our progress is motivating, we must remain agile in our approach
People	as we chart the course for a sustainable and inclusive future.

**~**0 Data

- + Demonstrate the value of our Carbon Footprint Analytics Solution Accelerator, ClearScape Analytics<sup>™</sup>, and machine learning to help companies track, measure, and report on ESG topics, including emissions.
- + Leverage technology advancements and alternatives to improve performance per watt, maximize cooling efficiency, and reduce our data center floor space.

# People

- + Continue to transform and live our cultural values by building and maintaining trust across the company.
- + Take additional steps to improve the employee experience by supporting personal well-being, professional development, and career growth.

# teradata.

Stewardship

Moving forward

Appendices

Integrity


We welcome you to join us on this ongoing journey. For more information on our ESG efforts, visit our <u>website</u>.

> (4 Stewardship

- + Finalize our 5- and 10-year roadmaps to align our 2050 Net Zero commitment for all scopes aligned with the Science-Based Targets initiative.
- + Identify additional opportunities for energy reductions and increase our renewable energy portfolio.
- + Launch a Responsible Sourcing Program to guide our suppliers on critical ESG efforts, and use the findings to drive purchasing decisions that align to our ESG values.

# Integrity

- + Prepare for ESG reporting regulations while increasing our transparency, with appropriate processes and controls, for future mandatory assurance.
- + Increase the robustness of our ESG risk assessments.





About this report

About Teradata

ESG at Teradata

Data

People

Stewardship

Integrity


**Moving forward** 

Appendices

# At Teradata, we believe that people thrive when empowered with better information.

As we look ahead, new reporting regulations, control processes, and future audits will reveal better information that will strengthen our ESG program, company, and partnerships.

We are excited for the years ahead as our strategic pillars pursue the next steps toward our long-term goals.



# Leadership letters About this report About Teradata

#### ESG at Teradata

Data People

Stewardship

Integrity

Moving forward

#### Appendices

#### In this section:

ESG performance **GRI** index SASB index TCFD index UN Global Compact index Scope 3 variances Forward-looking statements

# teradata.

# Appendices





2022 ESG Report 79



## Appendix A: Teradata's ESG performance

About this report	Revenue
	Revenue by geographic region (USD millions)
About Teradata	Americas (North America and Latin America)
ESG at Teradata –	EMEA (Europe, the Middle East and Africa)
	APJ (Asia Pacific and Japan)
Data	Total revenue
	Revenue by end market (USD millions)
People	Subscription software licenses, services and other
Stewardship –	Perpetual software licenses, hardware and other
	Consulting services
Integrity	Total revenue
Moving forward	

#### Appendices

2020	2021	202
1,025	1,044	1,03
485	543	46
326	330	29
1,836	1,917	1,79
1,309	1,464	1,41
107	77	6
420	376	3'
1,836	1,917	1,79







#### Teradata's ESG performance

About this report	Environment
	Overview
About Teradata	ISO 14001 certified
ESG at Teradata –	Environmental fines (number)
	Energy Efficiency Policy
Data	Environmental commitment
	Emission reduction initiatives
People	Teradata carbon footprint (MTCO <sub>2</sub> e)
Stewardship –	Scope 1
Stewardship	Scope 2
Integrity	Scope 3
_	Total Scope 1 & 2
Moving forward	Total GHG emissions (MTCO <sub>2</sub> e)
American	Scope 1 emissions (MTCO <sub>2</sub> e)
Appendices	CO <sub>2</sub>
	N <sub>2</sub> O
	CH <sub>4</sub>

Total Scope 1 emissions (MTCO<sub>2</sub>e)

202	2021	2020
Ν	No	Νο
	0	0
Ν	No	No
Ye	Yes	Yes
Ye	Yes	Yes
2	100	177
10,14	11,290	11,955
71,71	224,819	N/A
10,17	11,389	12,132
81,89	236,208	12,132
28.0	99.46	176.77
0.0	0.05	0.09
0.0	0.05	0.10
28.0	99.56	176.96





Leadership letters	Teradata's ESG performance			
About this report	Environment (continued)	2020	2021	2022
	Scope 2 emissions (MTCO <sub>2</sub> e)			
About Teradata	Total San Diego, CA campus (owned)	8,683.1	8,203.3	7,047.1
ESG at Teradata	Total leased facilities	3,271.7	3,086.5	3,101.2
	Total Scope 2 emissions (MTCO <sub>2</sub> e)	11,954.8	11,289.8	10,148.3
Data	Scope 3 emissions (MTCO <sub>2</sub> e)			
	Cat 1: Purchased goods and services	N/A	185,150	33,780
People	Cat 2: Capital goods	N/A	22,845	1,187
Stowardship	Cat 3: Fuel- and energy-related activities (not included in Scope 1 or Scope 2)	N/A	N/A	178
	N/A	1,588	1,451	
Integrity	Cat 5: Waste generated in operations	N/A	26	264
	Cat 6: Business travel	N/A	2,809	6,706
Moving forward	Cat 7: Employee commuting	N/A	1,237	5,977
Annondiaca	Cat 8: Upstream leased assets	N/A	548	N/A
Appendices	Cat 9: Downstream transportation and distribution	N/A	3,487	632
	Cat 11: Use of sold products	N/A	7,103	20,842
	Cat 12: End-of-life treatment of sold products	N/A	26	698
	Total Scope 3 emissions (MTCO <sub>2</sub> e)	N/A	224,819	71,714





#### Teradata's ESG performance

About this report	Environment (continued)
	Energy
About Teradata	Total San Diego, CA campus (owned) (KWh)
ESG at Teradata	Total leased facilities (KWh)
	Total energy consumption (KWh)
Data	Renewable energy San Diego, CA campus % (owned)
_	Renewable energy total leased facilities %
People	Total renewable energy (KWh)
Stewardship	Total % renewable energy
otewardship	Water (m <sup>3</sup> )
Integrity	Total San Diego, CA campus water consumption
_	Total leased facilities water consumption
Moving forward	Total water consumption
Appendices	Waste San Diego, CA campus
Appendices	Total waste (kg)
-	Total recycled waste (%)

Waste sent to landfill (%)

# teradata.

202	2021	2020
29,217,52	34,010,966	36,000,636
5,803,00	6,152,640	5,400,857
35,020,52	40,163,606	41,401,493
44.5	40%	40%
0.7	2.1%	2.0%
13,041,20	13,735,042	15,101,179
37.2	34.2%	36.5%
36,16	41,925	36,587
57	2,416	4,914
36,74	44,341	41,501
145,17	85,027	69,977
80	74%	30%
20	26%	70%



20%





Leadership letters	Teradata's ESG performance
About this report	Environment (continued)
	Environmental stewardship product portfolio
About Teradata	RoHS compliance exemptions
ESG at Teradata	
	REACH-compliant
Data	
	WEEE-compliant
People	
Stewardship	Lead-free (Pb-free)
Stewardship	Conflict-free minerals
Integrity	
Moving forward	
Appendices	

teradata.

We don't have the numbers for RoHS compliance with and without exemptions, since we don't control everything our vendors put in their products. For example, microprocessors and hard drives still have exemptions.

Our REACH compliance status relies on the declarations from our vendors. Their declarations are not specific as to the exact components or the amount that are over the regulatory amount.

Teradata products are compliant with the EU Directive on Waste Electrical and Electronic Equipment (WEEE).

Our vendors still provide products with lead, but also include lead exemptions, therefore we are not lead-free.

Teradata reports annually to Rule 13p-1 under the Securities Exchange Act of 1934, as amended (the "Conflict Minerals Rule").







#### Teradata's ESG performance

About this report	Social		
	Overview		
About Teradata	Equal Opportunity Policy		
ESG at Teradata	Fair Remuneration Policy		
	Employee sustainability training		
Data	Health and Safety Policy		
	ISO 45001 or OHSAS 8001 certified		
People	Human rights commitment		
Stewardship	Commitment against child labor		
Stewardship	UN Global Compact Signatory		
Integrity	Flexible work schedule and location		
_	Employee engagement survey		
Moving forward	Public policy condemning workplace sexual harassment		
Appendices	Frequency of employee sexual-harassment training (years)		
Паралини			

# teradata.

2020	2021	202
Yes	Yes	Ye
Νο	No	Ν
Yes	Yes	Ye

At least every 2 years, but in some cases more frequently subject to applicable law







Leadership letters	Teradata's ESG performance				
About this report	Social (continued)		2020	2021	2022
	Employee footprint (HC) <sup>8</sup>				
About Teradata	Employees	Total	7,679	7,207	7,009
ESG at Teradata		Americas	36%	36%	37%
		APJ	48%	48%	49%
Data		EMEA	16%	16%	13%
	Employee by role <sup>9</sup>				
People	Executive		0.3%	0.4%	0.4%
Stewardship	People manager		12.9%	13.5%	13.7%
otewardship	Individual contributor		86.8%	86.1%	85.9%
Integrity	Employee by gender (HC) <sup>10</sup>				
	Women		27%	27%	28%
Moving forward	Men		72%	72%	72%
Appendices	Employee gender by region				
	Women	Americas	37%	38%	39%
		APJ	49%	48%	48%
		EMEA	15%	14%	13%
	Men	Americas	35%	35%	36%
		APJ	49%	49%	50%
	<sup>8</sup> Values may not total 100% due to rounding	EMEA	16%	16%	13%

<sup>8</sup> Values may not total 100% due to rounding

<sup>9</sup> Role is defined by Teradata as: Executive: Senior VP and above; People Manager: All levels below Senior VP; Individual Contributor: Employee that does not have direct reports

teradata.

<sup>10</sup> Values may not total 100% as gender data is shared through voluntary self-reporting






Leadership letters	Teradata's ESG performance				
About this report	Social (continued)		2020	2021	2022
	Employee gender <sup>10</sup> by role <sup>9</sup>				
About Teradata	Executive	Women	26%	28%	28%
ESG at Teradata		Men	68%	69%	69%
	People manager	Women	23%	23%	25%
Data		Men	76%	76%	74%
	Individual contributor	Women	27%	27%	28%
People		Men	71%	72%	71%
Stowardship	United States race and ethnicity (HC)				
Stewardship	White (not Hispanic or Latinx)		57.3%	57.3%	56.0%
Integrity	Asian (not Hispanic or Latinx)		25.5%	25.0%	26.1%
	Hispanic or Latinx		4.2%	4.4%	5.1%
Moving forward	Black or African American (not Hispanic or Latinx)		4.2%	4.4%	4.9%
	Native American or Alaska Native (not Hispanic or La	itinx)	0.3%	0.3%	0.3%
Appendices	Native Hawaiian or Other Pacific Islander (not Hispar	nic or Latinx)	0.5%	0.5%	0.4%
	Two or more races (not Hispanic or Latinx)		2.0%	2.4%	2.8%
	Undeclared		6.0%	5.7%	4.8%



<sup>9</sup> Role is defined by Teradata as: Executive: Senior VP and above; People Manager: All levels below Senior VP; Individual Contributor: Employee that does not have direct reports <sup>10</sup> Values may not total 100% as gender data is shared through voluntary self-reporting

# 022



4.8%





Leadership letters	Teradata's ESG performance				
About this report	Social (continued)		2020	2021	2022
	United States race and ethnicity by role <sup>9</sup>				
About Teradata	Executive	White (not Hispanic or Latinx)	94.4%	80.8%	79.2%
ESG at Teradata		Asian (not Hispanic or Latinx)	5.6%	7.7%	8.3%
		Hispanic or Latinx	0.0%	0.0%	4.2%
Data		Black or African American (not Hispanic or Latinx)	0.0%	3.9%	4.2%
		Native American or Alaska Native (not Hispanic or Latinx)	0.0%	0.0%	0.0%
People		Native Hawaiian or Other Pacific Islander (not Hispanic or Latinx)	0.0%	0.0%	0.0%
Ctowerdebin		Two or more races (not Hispanic or Latinx)	0.0%	3.9%	4.2%
Stewardship		Undeclared	0.0%	3.9%	0.0%
Integrity	People manager	White (not Hispanic or Latinx)	66.4%	67.9%	65.3%
		Asian (not Hispanic or Latinx)	18.5%	16.5%	17.9%
Moving forward		Hispanic or Latinx	4.5%	3.6%	3.9%
		Black or African American (not Hispanic or Latinx)	2.5%	3.6%	5.0%
Appendices		Native American or Alaska Native (not Hispanic or Latinx)	0.2%	0.5%	0.7%
		Native Hawaiian or Other Pacific Islander (not Hispanic or Latinx)	0.0%	0.0%	0.2%
		Two or more races (not Hispanic or Latinx)	1.6%	1.4%	1.1%
		Undeclared	6.3%	6.6%	5.9%





Leadership letters	Teradata's ESG performance				
About this report	Social (continued)		2020	2021	2022
	United States race and ethnicity by role <sup>9</sup>				
About Teradata	Individual contributor	White (not Hispanic or Latinx)	54.9%	54.2%	52.7%
		Asian (not Hispanic or Latinx)	27.4%	27.4%	28.5%
ESG at Teradata		Hispanic or Latinx	4.2%	4.6%	5.5%
		Black or African American (not Hispanic or Latinx)	4.6%	4.7%	4.9%
Data		Native American or Alaska Native (not Hispanic or Latinx)	0.3%	0.2%	0.2%
People		Native Hawaiian or Other Pacific Islander (not Hispanic or Latinx)	0.6%	0.6%	0.4%
		Two or more races (not Hispanic or Latinx)	2.1%	2.7%	3.2%
Stewardship		Undeclared	6.0%	5.5%	4.6%
	Employee hiring (HC)				
Integrity	Global employee hiring	Americas	37%	31%	41%
		APJ	50%	60%	48%
Moving forward		EMEA	13%	9%	11%
Appendices	Hiring by role <sup>9</sup> and gender <sup>10</sup>				
	Executive	Women	17%	33%	0%
		Men	67%	67%	100%
	People manager	Women	22%	27%	30%
		Men	78%	70%	67%
	Individual contributor	Women	30%	28%	29%
		Men	66%	71%	70%

<sup>9</sup> Role is defined by Teradata as: Executive: Senior VP and above; People Manager: All levels below Senior VP; Individual Contributor: Employee that does not have direct reports <sup>10</sup> Values may not total 100% as gender data is shared through voluntary self-reporting





#### Teradata's ESG performance

About this report	Social (continued)
	United States hiring by race and ethnicity
About Teradata	White (not Hispanic or Latinx)
ESG at Teradata	Asian (not Hispanic or Latinx)
	Hispanic or Latinx
Data	Black or African American (not Hispanic or Latinx)
	Native American or Alaska Native (not Hispanic or Latinx)
People	Native Hawaiian or Other Pacific Islander (not Hispanic or Latinx)
Ctowardahin	Two or more races (not Hispanic or Latinx)
Stewardship	Undeclared
Integrity	Employee promotion
	Global employee promotion rate
Moving forward	Training (HC)
	Total online training hours
Appendices	Total online training (average hours)

021 202	2021	2020
54% 44	54%	52%
27% 35	27%	29%
5% 6	5%	2%
4% 6	4%	4%
0% 0.5	0%	1%
0.8% 0.2	0.8%	1%
4% 4	4%	4%
5% 4	5%	7%
10% 15	10%	12%
900 439,00	175,900	90,600
24	24	12






#### Teradata's ESG performance

About this report	Governance
	Overview
About Teradata	Business Ethics Code of Conduct
ESG at Teradata	Anti-Bribery Ethics Policy
	Employee Protection / Whistle Blower Policy
Data	Privacy Policy
	Board structure
People	Size of the board
Stewardship	Unitary or two-tier board system
	Number of employee representatives on board
Integrity	Classified board system
_	Number of directors with financial, audit and accounting expertise
Moving forward	Number of corporate executive officers on Board of Directors
Annondiaca	Percentage of corporate executive officers on Board of Directors
Appendices	Board independence
	Number of independent directors
	Percentage of independent directors
_	CEO duality
_	Independent chairperson

202	2021	2020
Ye	Yes	Yes
	9	11
Unita	Unitary	Unitary
	0	0
Ye	Yes	Yes
	2	2
	1	1
11	11%	9%
	8	10
89	89%	91%
Ν	No	No
Ye	Yes	Yes






#### Teradata's ESG performance

About this report	Governance (continued)
	Board diversity
About Teradata	Number of women on board
-	Percentage of women on board
ESG at Teradata –	Number of gender diverse or under-represented community demographic
Data	Percentage of gender diverse or under-represented community demographic
	Age of the youngest director
People	Age of the oldest director
Stowardship	Board average age
Stewardship -	Board age limit
Integrity	Woman chief executive officer or equivalent
	Woman chairperson or equivalent
Moving forward	Number of directors with executive leadership
	CEO or equivalent appointed from within
Appendices	Average board tenure (years)
_	Board term limits
_	

Date executive director appointed to the Board of Directors

202	2021	2020
	3	3
33	33%	27%
	5	5
56	56%	45%
5	51	50
7	73	75
6	62	62.9
Ν	No	Νο
Ν	No	Νο
Ν	No	Νο
	9	11
Ν	No	No
5	6.5	6.8
Ν	No	No
6/8/202	6/8/2020	6/8/2020






#### Teradata's ESG performance

About this report	Governance (continued)
	Board meetings
About Teradata	Number of board meetings
ESG at Teradata	Board meeting attendance %
	Independent directors board meeting attendance %
Data	Number of directors attending less than 75% of meetings
	Audit Committee
People	Size of Audit Committee
Stowardship	Number of independent directors on Audit Committee
Stewardship	Percentage of independent directors on Audit Committee
Integrity	Independent Audit Committee chairperson
	Audit Committee meetings
Moving forward	Audit Committee meeting attendance %
Annandia aa	Compensation and People Committee
Appendices	Size of Compensation and People Committee
	Number of independent directors on Compensation and People Committee
	Percentage of independent directors on Compensation and People Committee
_	Independent Compensation and People Committee chairperson
_	Number of Compensation and People Committee meetings

202	2021	2020
	5	9
>75	>75%	>75%
>75	>75%	>75%
	0	0
	3	4
	3	4
100	100%	100%
Ye	Yes	Yes
	6	5
>75	>75%	>75%
	3	3
	3	3
100	100%	100%
Ye	Yes	Yes
	5	10








#### Teradata's ESG performance

About this report	Governance (continued)			
	Compensation and People Committee (continued)			
About Teradata	Compensation and People Committee meeting attendance %			
ESG at Teradata	Outside compensation advisors appointed			
	Clawback provision for executive compensation			
Data	Nominating and Governance Committee			
	Size of Nominating and Governance Committee			
People	Number of independent directors on Nominating and Governance Committee			
Stowardship	Percentage of independent directors on Nominating and Governance Committee			
Stewardship	Independent Nominating and Governance Committee chairperson			
Integrity	Number of Nominating and Governance Committee meetings			
	Nomination and governance committee meeting attendance %			
Moving forward	ESG/Sustainability Committee The Nominating and Governance Committee oversees			
	Non-executive director with responsibility for ESG			
Appendices	Executive director with responsibility for ESG			
	Executive compensation linked to ESG			
	Board compensation linked to ESG			

	2020	2021	202
	>75%	>75%	>75
	Yes	Yes	Ye
	Yes	Yes	Ye
	3	2	
	3	2	
	100%	100%	100
	Yes	Yes	Ye
	4	5	
	>75%	>75%	>75
s ESG/Sustainability matters			
	N/A	No	Ν
	N/A	Yes	Ye
	N/A	No	Ν
	N/A	No	Ν







Leadership letters	Teradata's ESG performance				
About this report	Governance (continued)				
	Shareholder rights				
About Teradata	Poison pill				
ESG at Teradata	Blank check preferred authorized				
	Dual class unequal voting rights - common shares				
Data	Political activities				
	Political activities and/or donations				
People					
Stewardship					
Integrity					
Moving forward					
Appendices					

:	2021	2020
	No	Νο
	Yes	Yes
	No	Νο
	0	0







Leadership letters	Appendix B: 2022 Global Reporting Initiative (GRI) Index			
About this report		s reported the information cited in this GRI 022 to December 31, 2022 with reference	·	
About Teradata	#	Disclosure	Description	
ESG at Teradata	GRI 2: Gen	eral disclosures		
Data	2-1	Organizational details	a. Our legal name is Teradata Corporation, and our co b. We were incorporated in 1979, and became a public c. Our Global Headquarters is at 17095 Via del Campo d. <u>About us: Office locations</u>	
People Stewardship	2-2	Entities included in the organization's sustainability reporting	a. <u>Note to readers</u> b. There is no difference between the entities include <u>website</u> .	
Integrity	2-3	Reporting period, frequency and contact point	a. The reporting period covers calendar year 2022, ur b. Publication date: November 2023 c. Contact point for questions about this Report or rep d. Teradata.ESG@teradata.com	
Moving forward Appendices	2-4	Restatements of information	Teradata has updated our emissions information from data that was published in January 2023.	
	2-5	External assurance	The 2022 ESG Report is not assured through an assur information and data presented in this Report.	
	2-6	Activities, value chain, and other business relationships	<ul> <li>a. Software Services</li> <li>b. <u>About Teradata</u> <u>Integrity: Responsible supply chain</u> See our Form 10-K, section "Item 1. Business." This</li> <li>c. Teradata subsidiaries is in our Form 10-K available of d. Significant Changes - In 2022, ceased our operatio</li> </ul>	

#### teradata.

Corporation, and our commercial name is "Teradata" or "Teradata Corp"

79, and became a publicly traded Delaware corporation named Teradata Corporation (NYSE: TDC) in 2007

at 17095 Via del Campo San Diego, California 92127 USA

een the entities included in financial reporting and sustainability reporting. Financial reporting is available on our <u>Investor Relations</u>

calendar year 2022, unless otherwise stated. Teradata publishes ESG Reports on an annual basis.

about this Report or reported information: <u>Teradata.ESG@teradata.com</u>

ssions information from previous reporting periods, to meet to the Emissions & Generation Resource Integrated Database (eGRID) 2021 nuary 2023.

ssured through an assurance provider. We perform extensive internal due diligence and data validation to ensure the accuracy of the 1 in this Report.

#### <u>chain</u>

"Item 1. Business." This document is available on our <u>Investor Relations website</u>.

ur Form 10-K available on our <u>Investor Relations website</u>.

d. Significant Changes - In 2022, ceased our operations in Russia.



#### 2022 GRI index

About this report	#	Disclosure	Description
	GRI 2: Gene	eral disclosures (continued)	
About Teradata	2-7	Employees	<u>People</u> Appendix A: ESG performance
ESG at Teradata	2-8	Workers who are not employees	We do not currently report the h
Data	2-9	Governance structure and composition	Integrity: Corporate governance See our Proxy Statement, availal
People	2-10	Nomination and selection of the highest governance body	Integrity: Corporate governance See our Proxy Statement, availal
Stewardship	2-11	Chair of the highest governance body	Integrity: Corporate governance See our Proxy Statement, availal
Integrity Moving forward	2-12	Role of the highest governance body in overseeing the management of impacts	<u>ESG governance</u> Integrity: Corporate governance Integrity: Stakeholder engageme Appendix D: TCFD index
Appendices	2-13	Delegation of responsibility for managing impacts	ESG governance Integrity: Corporate governance Integrity: Stakeholder engageme Appendix D: TCFD index
-	2-14	Role of the highest governance body in sustainability reporting	Our ESG Report is reviewed and
	2-15	Conflicts of interest	We have a Code of Conduct that and corporate controller. We exp Teradata and our Code of Condu
			No conflicts of interest with dire

teradata.

e headcount for contingent labor.

ilable on our <u>Investor Relations website</u>.

ilable on our <u>Investor Relations website</u>.

#### <u>:e</u>

ilable on our <u>Investor Relations website</u>.

# <u>ment</u>

<u>ce</u> <u>ment</u>

nd approved by Teradata's ESG executive sponsors and the Executive Leadership Team.

nat sets the standard for ethics and compliance for all of our directors, and employees, including our officers, chief accounting officer, expect our directors, executives, and employees to avoid any activity that is or has the appearance of being a conflict of interest with nduct.

No conflicts of interest with directors occurred during the fiscal year 2022. Our Proxy Statement is available on our Investor Relations website.





#### 2022 GRI index

About this report	#	Disclosure	Description
	GRI 2: Gen	eral disclosures (continued)	
About Teradata	2-16	Communication of critical concerns	Our Audit Committee of the Board of compliance program. The total numb
ESG at Teradata			Integrity: Ethics and compliance
	2-17	Collective knowledge of the highest governance body	Teradata executives and/or manage trends, best practices, topics to be a
Data		governance body	Board of Director committees have r Relations website
People	2-18	Evaluation of the performance of the	See our Proxy Statement, "Election of
		highest governance body	Also see our <u>"Corporate Governance</u>
Stewardship	2-19	Remuneration policies	See our Proxy Statement, "Director (
	2-20	Process to determine remuneration	See our Proxy Statement, "Director (
Integrity	2-21	Annual total compensation ratio	See our Proxy Statement, "CEO Pay
Moving forward	2-22	Statement on sustainable development strategy	Leadership letters
Appendices	2-23	Policy commitments	Identified within each policy are the policy. Policies are available via vario with some available with relevant tra
			Code of Conduct
			Supplier Code of Conduct
			Partner Code of Conduct
			Supplier Diversity Policy
			Conflict Minerals Policy
			Global Privacy Policy
	2-24	Embedding policy commitments	Integrity: Ethics and compliance
			Integrity: Responsible supply chain

#### teradata.

bard of Directors oversees our compliance with ethical, legal, and regulatory requirements, including oversight of our ethics and I number and the nature of critical concerns that were communicated to the Audit Committee is considered confidential information.

anagement with environmental, social, and governance (ESG) and sustainability expertise, present to the Board of Directors to discuss to be aware of or monitor, to help the board make business decisions that best align with sustainable development. Each of Teradata's have members with relevant ESG experience, qualifications and attributes are found in our proxy statement available on our <u>Investor</u>

ction of Directors" section, available on our Investor Relations website.

nance" web page.

ector Compensation" section available on our <u>Investor Relations website</u>.

ector Compensation" section available on our <u>Investor Relations website</u>.

D Pay Ratio Disclosure" section available on our <u>Investor Relations website</u>.

re the stakeholders, activities and/or business relationships applicable, including the associated organization or person who approved the ia various communication channels, such as training, newsletters, meetings, websites, contracts, and may be internal, external or both, ant translations.





#### 2022 GRI index

About this report	#	Disclosure	Description
	GRI 2: Gen	eral disclosures (continued)	
About Teradata	2-25	Processes to remediate negative impacts	Integrity: Ethics and compliance
ESG at Teradata	2-26	Mechanisms for seeking advice and raising concerns	Integrity: Ethics and compliance
Data	2-27	Compliance with laws and regulations	Integrity: Ethics and compliance monetary value.
People	2-28	Membership associations	Teradata participates in industry Corporate Citizenship, CDP Glob
	2-29	Approach to stakeholder engagement	Integrity: Stakeholder engageme
Stewardship	2-30	Collective bargaining agreements	Employees at any of our global le and regions where there are coll employees are covered by collec
integrity	GRI 3: Mat	erial topics	
Moving forward	3-1	Process to determine material topics	ESG at Teradata
Appendices	3-2	List of material topics	<u>ESG at Teradata</u> ESG materiality assessment con
	3-3	Management of material topics	<u>About this report</u> <u>ESG at Teradata</u> <u>Data</u> <u>People</u> Stowardship

<u>Stewardship</u>

Integrity

### teradata.

2		
5		
_		

<u>e</u>

ce Teradata has not identified any significant instances of non-compliance with laws and regulations and has not been fined of any

try associations and other membership associations such as Information Technology Industry Council (ITI), Boston College Center for obal, and EcoVadis, among others.

#### ment

I locations have always had the freedom to associate and/or right to collective bargaining as provided by local statutes. In the countries ollective-bargaining agreements, we are compliant with all agreements required by laws and regulations. Approximately 4.5% of our lective-bargaining agreements.

onducted in 2022 was more encompassing thus the material topics have increased in scope.





#### 2022 GRI index

About this report	#	Disclosure	Description	
	GRI 201: Ec	conomic performance		
About Teradata	201-1	Direct economic value generated and distributed	See our Form 10-K, "Financial St	
ESG at Teradata	201-2	Financial implications and other risks and opportunities due to climate change	See our Form 10-K, "Item 1A. Ris <u>Appendix D: TCFD index</u>	
Data	201-3	Defined benefit plan obligations and other retirement plans	See our Form 10-K, "Note 8 Emp People: Employee benefits and v	
People	201-4	Financial assistance received from the government	See our Form 10-K, "Notes to th	
Stewardship	GRI 202: M	arket presence		
Integrity	202-1	Ratios of standard entry level wage by gender compared to local minimum wage	We do not disclose this informat	
Moving forward	202-2	Proportion of senior management hired from the local community	We do not disclose this informat	
	GRI 204: Procurement practices			
Appendices	204-1	Proportion of spending on local suppliers	We do not disclose this informat	
	GRI 205: Anti-corruption			
	205-1	Operations assessed for risks related to corruption	We assess our worldwide operation of the second sec	
	205-2	Communication and training about anti- corruption policies and procedures	We define our anti-corruption po Integrity: Ethics and compliance	
	205-3	Confirmed incidents of corruption and actions taken	There were no confirmed incide	

#### teradata.

Statements and Supplementary Data" sections, available on our Investor Relations website.

Risk Factors" section. This document is available on our <u>Investor Relations website</u>.

mployee Benefit Plans", available on our <u>Investor Relations website</u>.

#### d well-being

the Consolidated Financial Statements", including "Note 6 - Income Taxes", available on our <u>Investor Relations website</u>.

nation.

nation. We focus on hiring the best and brightest individuals from the communities where we operate, for all levels of employment.

nation.

rations and our suppliers for risks related to corruption. Our in-place policies and trainings mitigate these risks. <u>e</u>

policies and procedures in our Code of Conduct and include our policies and procedures in team-member training.

<u>e</u>

dents of corruption in 2022.





#### 2022 GRI index

About this report	#	Disclosure	Description
	GRI 207: Ta	ax	
About Teradata	207-1	Approach to tax	Global Tax Policy
ESG at Teradata	207-2	Tax governance, control, and risk management	<ol> <li><u>Global Tax Policy</u></li> <li>Raising concerns is available 2 confidential basis. (<u>Code of C</u></li> <li>Our financial auditor certifies</li> </ol>
Data People	207-3	Stakeholder engagement and management of concerns related to tax	<ol> <li><u>Global Tax Policy</u></li> <li>and 3. Our approach to public</li> </ol>
Stewardship	207-4	Country-by-country reporting	We do not disclose this informat
	GRI 301: M		
Integrity	301-1	Materials used by weight or volume	We do not disclose this informat
-	301-2	Recycled input materials used	Stewardship: Waste
Moving forward	301-3	Reclaimed products and their packaging materials	Stewardship: Waste
Appendices	GRI 302: E	Energy	
	302-1	Energy consumption within the organization	Stewardship: Energy
	302-2	Energy consumption outside of the organization	We do not assess energy consu Accounting and Reporting Stand
	302-3	Energy intensity	We do not report energy intensi
-	302-4	Reduction of energy consumption	Stewardship: Energy
teradata.	302-5	Reductions in energy requirements of products and services	BEZNext methodology

le 24-hour-a-day, multiple-language service which is accessible <u>online</u> and by telephone and can be done on an anonymous or Conduct)

es our tax provision and is referenced in our 10-K

blic policy on tax, while including the views and concerns of stakeholders, are done through tax policy groups

nation.

nation.

sumption following upstream and downstream categories and activities from the GHG Protocol Corporate Value Chain (Scope 3) ndard for identifying relevant energy consumption outside of the organization.

nsity.





#### 2022 GRI index

About this report	#	Disclosure	Description
	GRI 303: W	Vater and effluents	
About Teradata	303-1	Interactions with water as a shared resource	<u>Stewardship: Water</u> <u>Appendix C: SASB</u>
ESG at Teradata	303-2	Management of water discharge-related impacts	<u>Stewardship: Water</u> Appendix C: SASB
Data	303-3	Water withdrawal	<u>Stewardship: Water</u> <u>Appendix C: SASB</u>
People	303-4	Water discharge	<u>Stewardship: Water</u> <u>Appendix C: SASB</u>
Stewardship	303-5	Water consumption	<u>Stewardship: Water</u> Appendix C: SASB
Integrity	GRI 305: E	missions	
Moving forward	305-1	Direct (Scope 1) GHG emissions	Stewardship: Carbon footprint
	305-2	Energy indirect (Scope 2) GHG emissions	Stewardship: Carbon footprint
Appendices	305-3	Other indirect (Scope 3) GHG emissions	Stewardship: Carbon footprint
	305-4	GHG emissions intensity	Teradata does not report on int
	305-5	Reduction of GHG emissions	Stewardship: Carbon footprint
	305-6	Emissions of ozone-depleting substances (ODS)	Teradata does not emit ozone-o
	305-7	Nitrogen oxides (NOx), sulfur oxides (SOx), and other significant air emissions	Teradata does not emit nitroger

# teradata.

intensity

e-depleting substances (ODS)

gen oxides (NOx), sulfur oxides (SOx), and other significant air emissions





#### 2022 GRI index

About this report	#	Disclosure	Description	
	GRI 306: Waste			
About Teradata	306-1	Waste generation and significant waste- related impacts	Stewardship: Waste	
ESG at Teradata	306-2	Management of significant waste-related impacts	<u>Stewardship: Waste</u>	
Data	306-3	Waste generated	Stewardship: Waste	
	306-4	Waste diverted from disposal	Stewardship: Waste	
People	306-5	Waste directed to disposal	Stewardship: Waste	
Stewardship	GRI 308: S	GRI 308: Supplier environmental assessment		
Integrity Moving forward	308-1	New suppliers that were screened using environmental criteria	100% of all manufacturing partn	
	308-2	Negative environmental impacts in the supply chain and actions taken	Teradata is not aware of any ne	
	GRI 401: Employment			
Appendices	401-1	New employee hires and employee turnover	Appendix A: ESG performance	
	401-2	Benefits provided to full-time employees	People: Employee benefits and	
	401-3	Parental leave	We provide our employees with leave data.	

# teradata.

tners are required to be ISO 14001. In addition, a third-party risk assessment is conducted of suppliers.

negative environmental impacts from our supply chain in 2022.

#### id well-being

ith parental leave that meets or exceeds local regulatory requirements, but our offerings vary by location. We do not disclose parental







#### 2022 GRI index

About this report	#	Disclosure	Description
	GRI 403: (	Occupational health and safety	
About Teradata	403-1	Occupational health and safety management system	People: Employee health and safety Health and Safety Policy
ESG at Teradata	403-2	Hazard identification, risk assessment, and incident investigation	<u>People: Employee health and safety</u> <u>Health and Safety Policy</u>
Data	403-3	Occupational health services	<u>People: Employee health and safety</u> <u>Health and Safety Policy</u>
People			<u>Data: Data security</u> <u>Data Security Policy</u>
Stewardship	403-4	Worker participation, consultation, and communication on occupational health and safety	<u>People: Employee health and safety</u> <u>Health and safety employee handbook</u>
Integrity	403-5	Worker training on occupational health and safety	<u>People: Employee health and safety</u> <u>Health and safety employee handbook</u>
Moving forward	403-6	Promotion of worker health	<u>People: Employee health and safety</u> <u>Health and safety employee handbook</u>
Appendices	403-7	Prevention and mitigation of occupational health and safety impacts directly linked by business relationships	Health and Safety Policy
	403-8	Workers covered by an occupational health and safety management system	Health and Safety Policy
	403-9	Work-related injuries	Teradata completes OSHA Work-Related Injuries and Illnesses Form 300, and in 2022, there were no recordable injuries or fatal work-related accidents for our workers or contractors.
	403-10	Work-related ill health	Teradata completes OSHA Work-Related Injuries and Illnesses Form 300, and in 2022, there were no recordable injuries or fatal work-related accidents for our workers or contractors.





#### 2022 GRI index


About this report	#	Disclosure	Description		
	GRI 404: Training and education				
About Teradata	404-1	Average hours of training per year per employee	People: Employee development Appendix A: ESG performance		
ESG at Teradata	404-2	Programs for upgrading employee skills and transition assistance programs	People: Employee development		
Data	404-3	Percentage of employees receiving regular performance and career development reviews	People: Employee development		
People	GRI 405: Diversity and equal opportunity				
Stewardship	405-1	Diversity of governance bodies and employees	Appendix A: ESG performance		
Integrity	405-2	Ratio of basic salary and remuneration of women to men	We do not disclose this information		
Moving forward	GRI 406: Non-discrimination				
	406-1	Incidents of discrimination and corrective actions taken	We track any discrimination allegative track any discrimination allegative termination allegative terminative termin		
Appendices	GRI 407: Freedom of association and collective bargaining				
	407-1	Operations and suppliers in which the right to freedom of association and collective bargaining may be at risk	<u>Code of Conduct</u> <u>UK Modern Slavery and Human Tra</u> <u>Australia's Modern Slavery Stateme</u> <u>Supplier Code of Conduct</u>		

# teradata.

ation.

legations, conduct thorough review, and take appropriate remedial measures. We consider this confidential information and do not report

n Trafficking Statement <u>itement</u>





#### 2022 GRI index

About this report	#	Disclosure	Description	
	GRI 408: Child labor			
About Teradata ESG at Teradata	408-1	Operations and suppliers at significant risk for incidents of child labor	<u>Code of Conduct</u> <u>UK Modern Slavery and Human</u> <u>Australia's Modern Slavery State</u> <u>Supplier Code of Conduct</u>	
Data	GRI 409: Fe	orced or compulsory labor		
People Stewardship	409-1	Operations and suppliers at significant risk for incidents of forced or compulsory labor	<u>Code of Conduct</u> <u>UK Modern Slavery and Human</u> <u>Australia's Modern Slavery State</u> <u>Supplier Code of Conduct</u>	
	GRI 414: Supplier social assessment			
Integrity	414-1	New suppliers that were screened using social criteria	Teradata does not screen new s	
Moving forward	414-2	Negative social impacts in the supply chain and actions taken	Teradata is not aware of any neg	
Appendices	GRI 415: Pu	ıblic policy		
	415-1	Political contributions	Teradata does not participate in	



#### n Trafficking Statement

<u>itement</u>

n Trafficking Statement

<u>itement</u>

v suppliers based on the social criteria listed in GRI 414.

negative social impacts from our supply chain in 2022.

in any political contributions or activities.





#### 2022 GRI index

About this report	#	Disclosure	Description		
	GRI 417: Marketing and labeling				
About Teradata	417-1	Requirements for product and service information and labeling	Data: Product sustainability		
ESG at Teradata	417-2	Incidents of non-compliance concerning product and service information and labeling	Teradata has not had any non-co		
Data	417-3	Incidents of non-compliance concerning marketing communications	Teradata's "Email unsubscribe" o		
People	GRI 418: C	ustomer privacy			
Stewardship	418-1	Substantiated complaints concerning breaches of customer privacy and losses of customer data.	Teradata has not received comp		
Integrity					
Moving forward					

Appendices

# teradata.

-compliance with regulations concerning product information and labeling.

" option failed for a brief period but was immediately rectified when discovered.

nplaints concerning breaches of customer privacy.







About this report

## Appendix C: Sustainability Accounting Standards Board (SASB) Index

Software & IT Services Sustainability Accounting Standard, Version 223-06

#### Table 1. Sustainability Disclosure Topics & Metrics

About Teradata						
	Торіс	Code	Metric	Category	Unit of measure	2022 response
ESG at Teradata	Environmental	TC-SI-130a.1	(1) total energy consumed, (2) percentage grid electricity and (3) percentage renewable	Quantitative	Gigajoules (GJ),	1. 105,183 GJ
	Footprint of Hardware Infrastructure				percentage (%)	2.100%
						3.37%
Data						
		TC-SI-130a.2	(1) total water withdrawn, (2) total water consumed; percentage of each in regions with High or Extremely High Baseline Water Stress	Quantitative	Thousand cubic meters (m³),	1. 36,746 m <sup>3</sup>
People					percentage (%)	2.98%
						Our main water consumption is at our San Diego, CA, USA campus. Based on the World Resources Institute's (WRI) Water Risk Atlas tool, Aqueduct, San Diego, CA is identified as an "Extremely High" water risk.
Stewardship						
Intogrity		TC-SI-130a.3	Discussion of the integration of environmental considerations into strategic planning for data center needs	Discussion and Analysis	N/A	<u>Stewardship</u>
Integrity						
	Data Privacy & Freedom of Expression	TC-SI-220a.1	Description of policies and practices relating to behavioral advertising and user privacy	Discussion and Analysis	N/A	Data: Data privacy
Moving forward						Teradata Privacy Policy
		TC-SI-220a.2	Number of users whose information is used for secondary purposes	Quantitative	Number	0
Appendices						
		TC-SI-220a.3	Total amount of monetary losses as a result of legal proceedings associated with user privacy <sup>1</sup>	Quantitative	Presentation currency	\$0
		·	(1) number of law enforcement requests for user	Quantitative	Number, 1.0	1. 0
		information, (2) number of users whose information was requested, (3) percentage resulting in disclosure		percentage (%)	2.0	
						3.0%
		TC-SI-220a.5	List of countries where core products or services are subject to government-required monitoring, blocking, content filtering, or censoring <sup>2</sup>	Discussion and Analysis	N/A	Based on our current understanding there are no countries monitoring, blocking, content filtering, or censoring our core products and service.

<sup>1</sup>Note to TC-SI-220a.3: The entity shall briefly describe the nature, context, and any corrective actions taken as a result of the monetary losses <sup>2</sup> Note to TC-SI-220a.5: Disclosure shall include a description of the extent of the impact in each case and, where relevant, a discussion of the entity's policies and practices related to freedom of expression.



#### ۱g, ce.



### 2022 SASB Index

About this report	Торіс	Code	Metric	Category	Unit of measure	2022 response
About Teradata	Data Security	TC-SI-230a.1	(1) number of data breaches, (2) percentage involving personally identifiable information (PII), (3) number of users affected <sup>3</sup>	Quantitative	Number, percentage (%)	Teradata does not specifically disclose TC-SI-230a.1. Any material losses would be disclosed in our 10-K filings found on our <u>Investor</u> . Relations website.
ESG at Teradata		TC-SI-230a.2	Description of approach to identifying and addressing data security risks, including use of third-party cybersecurity standards	Discussion and Analysis	N/A	<u>Data: Data security</u> <u>Teradata Privacy Policy</u>
Data	Recruiting & Managing a Global, Diverse & Skilled Workforce	TC-SI-330a.1	Percentage of employees that are (1) foreign nationals and (2) located offshore <sup>4</sup>	Quantitative	Percentage (%)	<ol> <li>At the end of 2022, 2% of employees were foreign nationals.</li> <li>At the end of 2022, the percentage of employees located offshore from Teradata's country (USA) of domicile was 7% of our workforce in Americas, 49% in APJ, and 13% in EMEA.</li> </ol>
People		TC-SI-330a.2	Employee engagement as a percentage⁵	Quantitative	Percentage (%)	In 2022, we received an employee engagement score of 76 points from our annual Engagement Pulse survey. The score is a weighted average based on responses to the following two questions:
Stewardship						<ul><li>How happy are you working at Teradata?</li><li>I would recommend Teradata as a great place to work.</li></ul>
Integrity						
Moving forward						

Appendices



<sup>3</sup> Note to TC-SI-230a.1: Disclosure shall include a description of corrective actions implemented in response to data breaches

<sup>4</sup> Note to TC-SI-330a.1: Disclosure shall include a description of potential risks of recruiting foreign nationals and/or offshore employees, and management approach to addressing these risks.

<sup>5</sup> Note to TC-SI-330a.2: Disclosure shall include a description of methodology employed.







## 2022 SASB Index

About this report	Торіс	Code	Metric	Category	Unit of measure	2022 response
About Teradata ESG at Teradata	Recruiting & Managing a Global, Diverse & Skilled Workforce (continued)	TC-SI-330a.3	Percentage of gender and racial/ethnic group representation for (1) management, (2) technical staff, and (3) all other employees <sup>6</sup>	Quantitative	Percentage (%)	The management groups listed here adhere to the SASB definitions and may not exactly match numbers shared earlier in the report for that reason, namely 1) executives, senior level officials, and people managers; 2) all technical staff; and 3) all other employees not included in the first group. We do not currently report the representation for technical staff, nor do we report on ethnicity outside of the U.S. 1. Management • Gender: 25% women (global)
						<ul> <li>Asian: 18% (U.S. only)</li> </ul>
Data						<ul> <li>Black or African American: 5% (U.S. only)</li> </ul>
						<ul> <li>Hispanic or Latinx: 4% (U.S. only)</li> </ul>
People						Other: 9% (U.S. only)
						<ol> <li>Technical Staff – We do not currently report on representation for technical staff.</li> <li>All Other Employees</li> </ol>
Stewardship						<ul> <li>Gender: 28% women (global)</li> </ul>
						Asian: 28% (U.S. only)
Integrity						<ul> <li>Black or African American: 5% (U.S. only)</li> </ul>
						<ul> <li>Hispanic or Latinx: 5% (U.S. only)</li> </ul>
Moving forward						• Other: 8% (U.S. only)
Appendices	Intellectual Property Protection & Competitive Behaviour	TC-SI-520a.1	Total amount of monetary losses as a result of legal proceedings associated with anti-competitive behaviour regulations <sup>7</sup>	Quantitative	Presentation currency	Teradata does not specifically disclose TC-SI-520a.1. Any material losses would be disclosed in our 10-K filings found on our <u>Investor</u> . Relations website.



<sup>6</sup> Note to TC-SI-330a.3: The entity shall describe its policies and programs for fostering equitable employee representation across its global operations. <sup>7</sup> Note to TC-SI-520a.1: The entity shall briefly describe the nature, context, and any corrective actions taken as a result of the monetary losses <sup>8</sup> Note to TC-SI-550a.1: Disclosure shall include a description of each significant performance issue or service disruption and any corrective actions taken to prevent future disruptions.





### 2022 SASB Index

### About this report

### Table 2. Activity Metrics

About Teradata	Торіс	Code	Metric	Category	Unit of measure	2022 response
ESG at Teradata	Managing Systemic Risks from Technology Disruptions	TC-SI-550a.1	Number of (1) performance issues and (2) service disruptions; (3) total customer downtime <sup>8</sup>	Quantitative	Number, days	Teradata does not specifically disclose TC-SI-550a.1. This type of information is discussed on a per customer basis, or as part of the regular Cloud Customer Advisory Board.
Data		TC-SI-550a.2	Description of business continuity risks related to disruptions of operations	Discussion and Analysis	N/A	Teradata's potential risks associated with technology disruptions affecting our San Diego data center or cloud-based services are detailed in our 10-K, Item 1A. "RISK FACTORS" found on our <u>Investor</u> <u>Relations website</u> . Teradata's Business Continuity Program is aligned with International Standards such as ISO 22301 and takes direction from the PAS-56
People Stewardship		TC-SI-000.A	(1) number of licences or subscriptions, (2) percentage cloud-based	Quantitative	Number, percentage (%)	standard. Teradata uses different KPIs to communicate our business performance to investors than those suggested by SASB. Teradata's KPIs are included
Integrity		TC-SI-000.B	(1) data processing capacity, (2) percentage outsourced <sup>9</sup>	Quantitative	Unit of measure	in our annual Form 10-K and quarterly 10-Q filings available on our <u>Investor Relations website</u> .
Moving forward		TC-SI-000.C	(1) amount of data storage, (2) percentage outsourced <sup>10</sup>	Quantitative	Petabytes, percentage (%)	

#### Appendices

<sup>9</sup> Note to TC-SI-000.B: Data processing capacity shall be reported in units of measure typically tracked by the entity or used as the basis for contracting software and IT services, such as Million Service Units (MSUs), Million Instructions per Second (MIPS), Mega FloatingPoint Operations per Second (MFLOPS), compute cycles, or other. Alternatively, the entity may disclose owned and outsourced data processing needs in other units of measure, such as rack space or data centre square footage. The percentage outsourced shall include on-premise cloud services, those that are hosted on public cloud, and those that are residing in colocation data centres. <sup>10</sup> Note to TC-SI-000.C: The percentage outsourced shall include On-Premise cloud services, those that are hosted on public cloud, and those that are residing in colocation data centres.

# teradata.









Leadership letters	Appendix D: 2022 Task Force on C	Climate-rela
About this report	The growing demand for decision-useful, climate-related info and transparency. The Task Force on Climate-Related Financi governance, strategy, risk management, and metrics and targ	ial Disclosures (TCFI
About Teradata		
ESG at Teradata	This is our second-year reporting on the TCFD's recommenda regard. We will conduct more in-depth scenario analysis and on our businesses, objectives, revenues, income, assets, liqui	will include the resu
Data		
People		
	Disclosure	2022 Response
Stewardship	Disclosure Governance	2022 Response
Stewardship Integrity Moving forward	Governance	

climate-related risks and opportunities.

Appendices

The CEO and the Teradata's Executive Leadership Team implement climate-related matters. In addition, our Chief Legal Officer and Chief Financial Officer are co-executive sponsors of Teradata's Corporate Citizenship Council, which oversees ESG policies, strategies, and progress quarterly. In addition, they received monthly updates in 2022 of carbon-related matters from the Greenhouse Gas Taskforce. Representatives of the Greenhouse Gas Taskforce focus on the policies, goals, program development and measurable improvement plans, while also monitoring and controlling operational functions. CDP Climate Change 2021 C1.2, C1.2a


## teradata.

# lated Financial Disclosures (TCFD)

nizations across all sectors of the economy has given rise to several disclosure standards that support greater accountability FD), established in late 2015, structured around four themes that represent core elements of how organizations operate: ted matters.


eport. While we discuss risks related to climate-related matters, we do not include all the risks that may affect Teradata in this sults in future reports. Some risks that are yet unknown, or are believed not to be material, could ultimately have a major impact resources.

and Governance Committee of Teradata's Board of Directors is responsible for overseeing climate-related policies, goals, strategy, and updated on these efforts on a quarterly basis, and in the plenary meetings of Teradata's Board of Directors. hange 2021 C1.1b















## 2022 TCFD Index

Disclosure	2022 Response	
Strategy		
Disclose the actual and potential impacts of climate-related risks and	l opportunities on the c	
a. Describe the climate-related risks and opportunities the organization has identified over the short, medium, and long term.	Teradata has identif and opportunities c ongoing feedback w • Operating a data	
b. Describe the impact of climate-related risks and opportunities on the organization's businesses, strategy, and financial	<ul> <li>electricity needed</li> <li>Teradata's busine</li> </ul>	
planning.	Teradata has both r to contribute to the commitments and p become aware of ou Additional climate-r CDP Climate Chang	
c. Describe the resilience of the organization's strategy, taking into consideration different climate-related scenarios, including a 2°C or lower scenario.	We are led by our st in GHG emissions. V the aim of reducing We acknowledge th	
	continue to incorpo change outcomes, l results in future rep	
	Strategy         Disclose the actual and potential impacts of climate-related risks and         a. Describe the climate-related risks and opportunities the organization has identified over the short, medium, and long term.         b. Describe the impact of climate-related risks and opportunities on the organization's businesses, strategy, and financial planning.         c. Describe the resilience of the organization's strategy, taking into consideration different climate-related scenarios, including	

## teradata.

organization's businesses, strategy, and financial planning where such information is material.

ified climate-related risks and opportunities, which are generally described below, but is not intended to be a comprehensive list. As risks change over time, Teradata continues to further evaluate climate-related risks and the realization of opportunities through regular and with our management teams from the Enterprise Risk Program and the ESG Program.

center in San Diego, CA, USA, is heavily dependent on electricity and climate-related events may compromise the availability of

ess operations and supply-chain partners have a risk from increased climate-related regulations which may increase operational costs.

risk (through inaction) and opportunity (through action) for climate-related reputation and is proactively identifying and acting on goals e global effort to reduce climate-related impact. This also provides an opportunity to make more stakeholders aware of Teradata's progress in this area. As more supply-chain partners, employees, potential employees, customers, investors, and members of the public our work in this area, there is the opportunity to positively contribute to the company's reputation and market share. related risks are detailed in our 10-K, Item 1A. "RISK FACTORS" found on our Investor Relations website. ge 2021 C2.1, C2.2c, C2.3a, C2.4a, C2.5, C2.6

strategy as the connected multi-cloud data platform for enterprise analytics and recognize that our services require energy, which results We invest in implementing solutions and optimization that minimize this consumption and our emissions throughout our operations, with our global environmental impact.

nat a reliance on finite energy sources, additional to their impact in the environment, can be a risk to our business operations and we brate climate change into our planning by exploring the resilience of our business strategy under a range of future potential climate both in our operations and in our value chain. Teradata is planning to conduct a 1.5°C scenario assessment and will disclose subsequent orts.



## 2022 TCFD Index

About this report	Disclosure	2022 Response
	Risk management	
About Teradata	Disclose how the organization identifies, assesses, and manages clim	ate-related risks.
ESG at Teradata	a. Describe the organization's processes for identifying and assessing climate-related risks.	Teradata's ESG risk n likelihood and potent
Data		While Teradata applie ESG programs via me disclosures to mainta and opportunities, we received from custon
People		Additional risk manag
Stewardship	b. Describe the organization's processes for managing climate- related risks.	Teradata has a robus how they may impact parties. Risks are rev
Integrity	c. Describe how processes for identifying, assessing, and managing climate-related risks are integrated into the organization's overall risk management.	Our Enterprise Risk R factors but new and e and local levels per o
Moving forward		

Appendices

# teradata.

management process is designed to identify risks that could affect our ability to achieve business goals and strategies, assess the ntial impact of significant risks to our business, and prioritize risk control and mitigation in line with established risk appetites.

plies a 'medium to high' risk appetite in providing offerings to the market which can provide our customers with valuable insights to their meaningful data analytics, we have a 'zero to minimum' risk appetite around ESG regulation, compliance matters and required program tain our strong reputation of integrity and trust, and promote the longevity of our company. To evaluate climate-related transitional risks we monitor changes in existing and emerging regulatory requirements, benchmarks from other companies, and other stakeholder input omers, investors, and the public to evaluate applicability and relevance to Teradata.

agement processes are found in the ESG Risk Management section of this report.

ust Enterprise Risk Management (ERM) program that is responsible for formally evaluating external and internal issues, and identifying act the strategic direction and business operations of our company, our customers, our suppliers, our communities, and other interested eviewed on a quarterly basis, or more frequently as needed.

Register is effectively maintained to ensure a robust overview of Teradata's risk landscape by considering not only inherent business d emerging conditions. We have begun to include climate-related risks within these assessments and prioritize actions at the corporate our established risk appetite within our ERM program.









## 2022 TCFD Index

About this report	Disclosure	2022 Response
	Metrics and targets	
About Teradata	Disclose the metrics and targets used to assess and manage relevar	nt climate-related risks ar
ESG at Teradata	a. Disclose the metrics used by the organization to assess climate-related risks and opportunities in line with its strategy and risk management process.	Teradata has disclos emissions. • Scope 1 emissions
		<ul> <li>Scope 2 emissions</li> </ul>
Data		<ul> <li>Scope 3 emissions availability.</li> </ul>
		Additional informatio
People		
Stewardship	b. Disclose Scope 1, Scope 2, and, if appropriate, Scope 3 Greenhouse Gas (GHG) emissions, and related risks.	Appendix A: ESG per
otowardonip	c. Describe the targets used by the organization to manage climate-related risks and opportunities, and the organization's	Our goal to be carbo leased facilities. We v
Integrity	performance against these targets.	While we are investin remainder emissions transition, but the pa
Moving forward		Our goal to reduce or continue evaluating of Our Net Zero goal by opportunities. Our te
Appendices		

## teradata.

and opportunities where such information is material.

osed Scope 1 and Scope 2 metrics since 2008, and are aligned with the accounting standards of the GHG Protocol, reported in MTCO<sub>2</sub>e

is are less than 1% of our operational Greenhouse Gas footprint and is broken into  $CO_2$ ,  $N_2O$  and  $CH_4$ .

ns represents the electricity we purchase from the grid, using GHG location based methodology.

ns represent the categories that are applicable for Teradata and use various GHG calculation methodologies based on category and data

ion can be found in the <u>Stewardship</u> section of this report.

erformance - Environment section contains Scope 1, 2 & 3 emissions.

oon neutral by 2024 presents some level of complexity, given that we use renewable and non-renewable electricity in our owned and will increase our renewable energy consumption with utility providers that offer reliable and stable renewable energy opportunities. ting in reducing our emissions to as close to zero as possible, we will also deploy a carbon management program to address the ns to avoid, reduce and/or neutralize emissions via the carbon market. The carbon market is an important tool for enabling the low-carbon bace, scale, integrity, function and impact are risks that we are evaluating and mitigating before we enter into the carbon market in 2024. our emissions by 35% in 2025 (baseline 2021) will be addressed via increased renewable energy opportunities from utility providers, and y our real estate footprint whether resizing or closing under-used facilities, as the majority of our workforce is remote. by 2050 is addressed by identifying opportunities for the next ten years, while remaining flexible to changing requirements or ten-year roadmap will be monitored and updated regularly.









Leadership letters	Appendix E: United Nations Global Compact
	Teradata has a long-standing commitment to environmental, social and governance <u>signatory</u> to the United Nations Global Compact (UNGC) since 2014 and applies the our report—including the index below describing the location of relevant content in a
About Teradata	
	UNGC principle
ESG at Teradata	Human rights
Data	1. Businesses should support and respect the protection of internationally proclaimed humar
Data	2. Businesses should make sure that they are not complicit in human rights abuses.
People	Labor standards
Stewardship	3. Businesses should uphold the freedom of association and the effective recognition of the bargaining.
	4. Businesses should uphold the elimination of all forms of forced and compulsory labor.
Integrity	5. Businesses should uphold the effective abolition of child labor.
	6. Businesses should uphold the elimination of discrimination in respect of employment and c
Moving forward	Environment
Appendices	7. Businesses should support a precautionary approach to environmental challenges.
	8. Businesses should undertake initiatives to promote greater environmental responsibility.
	9. Businesses should encourage the development and diffusion of environmentally friendly te
	Anti-corruption
	10. Businesses should work against corruption in all its forms, including extortion and bribe

# teradata.


(ESG) topics, including human rights, fair labor practices, the environment and anti-corruption. Teradata has been a UNGC's 10 principles in the strategy and operations of our company. Our action on these topics is expressed throughout our report or our policies that govern our operating companies.

	Response references
n rights.	See our <u>UK Modern Slavery and Human Trafficking Statement</u> , <u>Australia Modern Slavery Statement</u> , <u>Code of</u> <u>Conduct</u> , <u>Supplier Code of Conduct</u> , <u>Diversity</u> , <u>Equity and Inclusion Commitment</u> , <u>Supplier Diversity Policy</u> , ar the <u>People</u> and <u>Integrity</u> sections of this report.
right to collective	See our <u>UK Modern Slavery and Human Trafficking Statement</u> , <u>Australia Modern Slavery Statement</u> , <u>Code of</u> <u>Conduct</u> , <u>Supplier Code of Conduct</u> , <u>Diversity</u> , <u>Equity and Inclusion Commitment</u> , <u>Supplier Diversity Policy</u> , ar the <u>People</u> and <u>Integrity</u> sections of this report.
occupation.	
	See our <u>Data</u> and <u>Stewardship</u> sections of this report.
echnologies.	
ery.	See our <u>Code of Conduct, Supplier Code of Conduct, Anti-corruption Policy</u> , and the <u>Integrity</u> section of this repo



















# Appendix F: Scope 3 Variances

About this report	Scope 3 categories (MTCO <sub>2</sub> e)	2021	2022
About Teradata	Category 1: Purchased goods and services	185,150	33,780
ESG at Teradata	Category 2: Capital goods	22,845	1,187
Data	Category 3: Fuel and energy related activities (not included in Scope 1 or 2)	Not calculated	178
People	Category 4: Upstream transportation and distribution	1,588	1,451
Stewardship	Category 5: Waste generated in	26	264
Integrity	operations	20	204
Moving forward	Category 6: Business travel	2,809	6,706
Appendices			
	Category 7: Employee commuting	1,237	5,977
-	Category 8: Upstream leased assets	548	Not applicable



### Variance explanation

We observed a decrease in our Scope 3 Purchased Goods and Services emissions in our 2022 calculations because we divided our Purchased Goods and Services spend data into subcategories, which allowed us to apply more specific emission factors to our calculations. We also calculated almost 6% of our emissions using supplier-specific emissions reports, whereas the remaining emissions were based on a spend-based calculation methodology.

We observed a decrease in our Scope 3 Capital Goods emissions in our 2022 calculations because we divided our Capital Goods spend into subcategories, which allowed us to apply more specific, relevant emissions factors to the spend-based calculation methodology.

We observed an increase in our Scope 3 Fuel and Energy Related Activities emissions in our 2022 calculations because we did not calculate Category 3 emissions in 2021. However, upon deeper evaluation, we determined that our 2021 calculations from Category 8 better align with Category 3.

We observed a decrease in our Scope 3 Upstream Transportation and Distribution emissions in our 2022 calculations due to a decrease in transportation and distribution activities. The change in emissions is not due to calculation adjustments. We used the distance-based emissions calculation methodology consistently for Category 4 calculations, and we did not identify variance between the 2021 and 2022 calculation methodology.

We observed an increase in our Scope 3 Waste Generated in Company Operations emissions in our 2022 calculations because of the increase in supplier-based emissions estimations between 2021 and 2022 calculations. We calculated our 2022 emissions using both supplier-specific and spend-based methodologies to our emission calculations, in which over 45% of our data was obtained from our suppliers.

We observed an increase in our Scope 3 Business Travel emissions in our 2022 calculations due to increased business travel. The change in emissions is not due to calculation adjustments. We calculated our 2022 emissions using both supplier-specific and spend-based methodologies, in which we obtained over 83% of 2022 data from our suppliers. We used the supplier-specific and spend-based emissions calculation methodologies consistently for Category 6 calculations, and we did not identify variance between the 2021 and 2022 calculation methodology.

We observed an increase in our Scope 3 Employee Commuting emissions in our 2022 calculations because we adjusted our calculation methodology to account for differences in emissions between remote, flexible, and in-person employees, whereas in 2021, we just accounted for emissions from remote work.

We concluded to remove our Scope 3 Upstream Leased Assets emissions from our 2022 calculations because we already account for our Upstream Leased Assets, which consists of our leased office spaces, in our Scope 1 & 2 emissions, as well as Category 3 emissions. We do not have additional leased assets, so we no longer view Category 8 as applicable to Teradata.





Leadership I	letters
--------------	---------

### Scope 3 Variances

About this report	Scope 3 categories (MTCO <sub>2</sub> e)	2021	2022
About Teradata	Category 9: Downstream transportation and distribution	3,487	632
ESG at Teradata	Category 11: Use of sold products	7,103	20,841
Data			
People	Category 12: End-of-life treatment of sold products	26	698
Stewardship	Total Scope 3 (MTCO <sub>2</sub> e)	224,819	71,714
Integrity			
Moving forward			

Appendices

## teradata.

### Variance explanation

We observed a decrease in our Scope 3 Downstream Transportation and Distribution emissions in our 2022 calculations due to the increased precision of calculation methodologies from spend-based in 2021 to distance-based in 2022.

Teradata manages all shipments/invoices for downstream transportation and distribution internally. Therefore, we calculated our 2022 emissions using distance-based emissions methodology from internal source data only.

We observed an increase in our Scope 3 End Use of Sold Goods and Services emissions in our 2022 calculations due to more informed guidance from the GHG Protocol Scope 3 Technical Guidance. We have revised the length of our product lifecycle in our calculation methodology between 2021 and 2022 calculations. We now use a six-year product lifecycle length, whereas previous calculations were based on a one-year product lifecycle. In addition to incorporating the product lifecycle into calculations, we saw an increase in units sold from 2021 to 2022.

We observed an increase in our Scope 3 End-of-Life emissions in our 2022 calculations due to changes in our calculation methodology. We calculated our 2022 emissions using 100% value chain data, where we applied supplier-specific emissions data provided from our product recycling vendors to products sold in 2022, whereas we calculated our 2021 emissions using supplier-specific emissions data provided from our product recycling vendors, but we did not apply this information to products sold.







### Note to readers

About this report About Teradata ESG at Teradata Data People Stewardship Integrity Moving forward Appendices

This report details our performance on ESG topics and contains nonfinancial disclosures covering the period from January 1, 2022, through December 31, 2022, unless otherwise stated. The inclusion of information contained in this report should not be construed as a characterization of the materiality or fiscal impact of that information. Our financial disclosures for this period can be found in our 2022 Annual Report on Form 10-K.

This report covers all of Teradata's operations included in the 2022 financial statements unless otherwise stated. Where relevant, data measurement techniques, the bases of calculations and changes in the basis for reporting or reclassifications of previously

reported data are included as footnotes. Nonfinancial information is subject to measurement uncertainties resulting from limitations inherent in the nature of, and the methods used for determining, such data. Some of our disclosures in this report are based on assumptions due to these inherent measurement uncertainties. The selection of different but acceptable measurement techniques can result in materially different measurements. The precision of different measurement techniques may also vary.

## teradata.

### **Forward-looking statements**

This report contains forward-looking statements within the meaning of Section 21E of the Securities and Exchange Act of 1934. Forwardlooking statements generally relate to opinions, beliefs, and projections of expected future financial and operating performance, business trends, liquidity, and market conditions, among other things. These forward-looking statements are based upon current expectations and assumptions and often can be identified by words such as "expect," "strive," "looking ahead," "outlook," "guidance," "forecast," "anticipate," "continue," "plan," "estimate," "believe," "will," "would," "likely," "intend," "potential," or similar expressions.

Forward-looking statements in this report include our short- and long-term goals and commitments, potential future endeavors and aspirations, and insight mentioned in the "Moving forward" section of this report. Forward-looking statements involve risks, uncertainties, and other factors beyond Teradata's control, including those described in our filings with the SEC, which can cause expected results to differ from the actual results that could cause actual results to differ materially. Readers should not place

undue reliance on forward-looking statements, as they're subject to change based on developments in standards for measuring progress, the evolution of internal controls and processes, and assumptions that are subject to change in the future. For these reasons, Teradata does not undertake any obligation to publicly update or revise any forward-looking statements, whether as a result of new information, future events or otherwise, except as required by law.









teradata.com